







Investment in the city

MORI HILLS REIT INVESTMENT CORPORATION

INTEGRATED REPORT 2023

Asset Management Company

Mori Building Investment Management Co., Ltd.

Contents

MORI HILLS REIT INVESTMENT CORPORATION

INTEGRATED REPORT 2023

Contents

2 About Us

- 3 Basic Policy
- MIM's Mission (Purpose) and
- MHR's Medium- to Long-Term Vision
- 5 Company Data

6 Message from the Management

7 Policy and Strategy

- 7 Investment Policy
- 9 Management Policy
- 10 Value Creation Process
- 11 History (A History of Value Creation)
- 12 Market Conditions, Competitive Advantage and Strategy
- 16 Financial and Non-Financial Highlights
- 19 Risks and Opportunities

20 Sustainability Management

- 20 Approach and System
- 21 Important ESG Issues (Materiality)
- 23 KPIs/Targets
- 24 External Assessment

Asset Management Company

Mori Building Investment Management Co., Ltd.

25 E: Environment Initiatives

- 25 Environment Management System (EMS)
- 26 Green Building Certification
- 28 Climate Change
- 36 Resource Recycling (Water and Waste)
- 38 Increasing Greenery and Biodiversity

39 S: Social Initiatives

- 39 Stakeholder Engagement
- 40 Initiatives with Employees
- 45 Initiatives with Tenants and Local Communities
- 48 Actual Results of Urban Redevelopment Projects
- 51 Selection and Management Policies of the PM Company
- 53 Initiatives with Investors

55 G: Governance Initiatives

- 55 Corporate Governance
- 59 Compliance and Corporate Ethics
- 61 Risk Management

62 **Data**

- 62 SASB Standards Comparison Table
- 65 GRI Standards Comparison Table
- 77 Major Financial Data

Editorial Policy

This report describes all efforts of Mori Hills REIT Investment Corporation (MHR) and its asset manager Mori Building Investment Management Co., Ltd. (MIM) to contribute to realizing a sustainable society and to maximize unitholder value over the medium to long term. The contents of this report have been approved by MHR's executive director and the chairperson of MIM's Sustainability Committee, and have been reported to and confirmed by MHR's board of directors and MIM's board of directors.

Reporting Period

April 2022 – March 2023 (includes some recent activities after this period)

Scope

Mori Hills REIT Investment Corporation Mori Building Investment Management Co., Ltd.

Reference Guidelines

- IFRS Foundation "International Integrated Reporting Framework"
- IFRS Foundation "SASB Standards"
- GRI (Global Reporting Initiative) "Sustainability Reporting Standards" *This report has been prepared in accordance with the Core option of the GRI Standards.
- Ministry of the Environment's "Environmental Reporting Guidelines (2018)"
- ISO26000 "Guidance on Social Responsibility"
- Task Force on Climate-Related Financial Disclosures (TCFD) "Final Report: Recommendations of the Task Force on Climate-Related Financial Disclosures"

Issued

October 2023 (last: November 2022, next: October 2024)

Contact

Department: Planning Department TEL: +81-3-6234-3234 Mori Building Investment Management Co., Ltd.

Disclaimer

This report contains forward-looking statements. These statements are based on judgments made in accordance with information available at the time each document was prepared, and are not guarantees of future performance.

Basic Policy

Investment in the city

MHR aims to further enhance the profitability and asset value of its portfolio through growth created by making targeted investment in the "City," while paying close attention to the competitiveness of the "City" concentrating on central Tokyo, and on the portfolio's ability to create value.

"City" in MHR's definition is not merely a geographic location with an aggregation of buildings, but a "space" with multiple uses, such as for work, residence, recreation, rest and study that integrates various economic and cultural activities of the people that gather there. MHR believes that the provision of all urban elements will result in people, products and information concentrating and merging to generate new business models and lifestyles.

MHR recognizes its Sponsor, the Mori Building Group, (Mori Building Co., Ltd. being its core company), as being uniquely positioned to realize investments in the "City." By optimally utilizing the comprehensive strengths of the Mori Building Group, which has completed successive large-scale redevelopments in central Tokyo, MHR aims to acquire scarce, premium properties and to enhance the asset value of its portfolio.

MHR has entitled select projects with the "Hills" designation – such as "Roppongi Hills," "ARK Hills," "Omotesando Hills" and "Toranomon Hills," which are creative, large-scale redevelopments assembled, constructed, and managed over a long period of time by the Mori Building Group. "Hills" represents a brand for large-scale projects that have created compact cities, combining office and residential spaces and that embody the Mori Building Group's ideas for urban development with "safety and security," "environment and greenery" and "culture and art" as keywords.

MHR aims to achieve steady growth of its portfolio and to maximize unitholders' value by making selective investments that mainly target areas and properties that are believed to lead the lifestyle and work style of the 21st century as exemplified by the "Hills" brand, in other words, through "investment in the city."

Investment in the city

Investment strategy

Construction of an urban portfolio centered on premium properties

[Portfolio composition policy]

the Mori Building Group's comprehensive expertise [Growth strategy]

Taking full advantage of

- Investment focusing on in premium properties
- Investment focusing on mixed-use urban spaces
- Pipeline support from Mori Building Group
- Leveraging the Mori Building Group's property management skills

Enhancing the value of operating assets

Maximizing unitholders' value



MIM's Mission (Purpose) and MHR's Medium- to Long-Term Vision

MIM's mission is to contribute to the creation and development of cities by providing investors with opportunities to invest in quality urban assets.

MHR's medium- to long-term vision to achieve its fundamental mission is built on having the best portfolio quality, the highest ESG assessments and dividend-driven management as it aims to become the highest-quality and highest-rated REIT, helping improve social issues while maximizing unitholder value over the long term.

MIM's Mission (Purpose)

MIM is dedicated to the creation and development of major metropolitan cities. To this end, as a leading professional in the real estate investment fund business, MIM will provide investment opportunities in high-quality urban assets to investors both in Japan and overseas.

MHR's Medium- to Long-Term Vision

The best portfolio quality

By focusing primarily on premium properties in central Tokyo developed by the sponsor, MHR seeks to maintain highly competitive portfolio quality while further expanding the scale of the portfolio.

The highest ESG assessment

By making positive social and environmental contributions, MHR will position itself to benefit from the long-term trend of funds flowing into companies with high ESG ratings and build competitiveness as an investment corporation.

Di r

Dividend-driven management

By aiming for a continuous improvement of dividends and NAV per unit, and developing the culture, policies and systems necessary to realize the vision, MHR will continue to foster the trust of unitholders.

"The highest-quality and highest-rated REIT"

Company Data

Company data

Name	Mori Hills REIT Investment Corporation
Representative	Hideyuki Isobe, Executive Director
Address	12-32 Akasaka 1-chome, Minato-ku, Tokyo
Contact	Mori Building Investment Management Co., Ltd. Tel:+81-(0)3-6234-3234
Fiscal period	Six months ending in January and July of each year
Dates of record	End of January and end of July of each year

Asset Manager Overview

Asset Manager (O A C I A I C A A					
Corporate name	Mori Building Investment Management Co., Ltd.					
Address	12-32 Akasaka 1-c	12-32 Akasaka 1-chome, Minato-ku, Tokyo 107-6011				
Established	March 1984					
Paid-in capital	200 million yen					
Shareholder	Mori Building Co., Ltd. (100%)					
Business licenses	Registered Residential Property Transaction Manager, Governor of Tokyo (5) Real Estate License no. 81587 Discretionary Transaction Agent, Minister of Land, Infrastructure and Transportation License no.41 Registered as a financial instruments business, Kanto Local Finance Bureau registration no. 408					
	President & CEO	Hideyuki Isobe				
Directors	Managing Director	Hiroyuki Yamamoto				
	Director	Kojiro Segawa				
Auditors	Auditor	Auditor Atsushi Suginobu				
Telephone	+81-(0)3-6234-3200					
Fax	+81-(0)3-6234-3201					

Structure of Investment Corporation



- (A) Asset Manager Agreement
- (B) Asset Custodian Agreement / General Administrator of Operation of Administration Organization Agreement
- (C) General Administrator of Accounting Agreement
- (D) Investment Unit Administration Agency Agreement / Special Account Management Agreement
- (E) Fiscal Agency Agreement
- (F) Brand License Agreement
- (G) Support Agreement
- (H) Informal Information Agreement
- (I) Advisory Agreement
- (J) Property Management Agreement

Message from the Management

Under the Basic Policy of "Investment in the city," MHR contributes to the creation and development of cities and solving of social issues

Social Role and Responsibility of Mori Hills REIT Investment Corporation

Mori Hills REIT Investment Corporation (MHR) and Mori Building Investment Management Co., Ltd. (MIM), the asset manager, aim to contribute to the creation and development of cities by providing investment opportunities in high-quality urban assets to investors while maximizing unitholder value through investment focused on the competitiveness and ability to create value of the "City," as stated in the Basic Policy and Company Mission of MHR and MIM.

Society today is faced with various challenges, and companies are expected to contribute to solving these issues as they conduct business activities. We believe that working on these issues will in fact lead to increasing our competitiveness.

MHR and MIM aim to contribute to the realization of a sustainable society and maximization of unitholder value in the medium to long term by focusing on ESG (Environmental, Social and Governance) initiatives and investing in high-quality urban assets while striving to improve various social issues.

Identification of Materiality

In order to realize the Basic Policy and the Company Mission, it is indispensable to take actions after sufficiently understanding social change and demand. As such, MHR has identified areas of Materiality after a series of discussions on important issues to be addressed by referring to the Sustainable Development Goals (SDGs), the shared rules for and the goals to be achieved by the international community in the twenty-first century.

Social issues including climate change not only cause problems in people's daily life but also have a significant impact on MHR's business activities. The impact of ESG initiatives by a company on the valuation and value of the company has grown every year.

Companies are expected to execute on their business characteristics and strengths to develop a sustainable society, and for MHR, an important initiative is to invest in real estate that excels in BCP and climate change issues, then further improve and enhance it in the course of daily operations. In addition, the funds invested by MHR for property acquisition are

utilized by sellers such as Mori Building and other developers to carry out new high-quality development. This also creates a positive cycle by allowing further urban development and eventually solving social issues. These activities also lead to improvement in environmental issues and the creation of new industries in addition to enhancement of safety, comfort and convenience of tenants and the community. We believe that further promotion of such initiatives will result in the growth of MHR as well as contribute to society and our clients.

Recent ESG Initiatives

Turning to our recent ESG efforts, for the environment ("E"), in order to further reduce greenhouse gases, MHR reviewed its targets in June 2022 and set new ones: From fiscal 2019, a 50% reduction by fiscal 2030 and net zero by fiscal 2050 (Scope1·2 and 3: total emissions). We have completed to introduce renewable energy electricity in most of the properties we own.

As to our efforts on social ("S") initiatives, while placing importance on the "International Bill of Human Rights" and "Declaration on Fundamental Principles and Rights at Work" of the International Labour Organization (ILO), as well as the "Guiding Principles on Business and Human Rights" of the United Nations, we have implemented various initiatives emphasizing human rights and diversity for our employees and also made efforts to further improve the workplace environment by conducting employee satisfaction surveys using third-party organizations. Because high-quality performance of employees is the source of business success, we regard talent development and other such initiatives as crucial. In addition, in the management and operation of owned properties, we are conducting activities that consider the safety and comfort of tenants and local residents.

With regard to governance ("G") initiatives, in order to contribute to the realization of a sustainable society and maximize unitholder value over the medium to long term, we believe it is absolutely imperative to remain a company that is trusted by society. We have worked on building fair and effective corporate governance and made efforts to enhance internal control through thorough compliance and risk management. In April 2021, MHR increased its number of

directors to five and its ratio of women to 40% and continues to build a diversity-oriented structure.

Recent Performance

In the 34th fiscal period (ended July 31, 2023), MHR achieved 11,215 million yen in operating revenue, 6,955 million yen in operating income, 6,423 million yen in net income and 3,352 yen in dividend per unit, realizing increased DPU for the twenty-sixth consecutive fiscal period.

MHR's strategy focuses on investing in premium properties in central Tokyo where high profitability and asset value can be maintained regardless of the market environment. Even as office vacancy rates rose due to the pandemic, we maintained a relatively high occupancy rate, demonstrating the success of this investment strategy. We believe that premium properties in central Tokyo will continue to exhibit strong competitive advantages in safety, comfort and convenience with reliable earthquake resilience, environmental performance and a full range of ancillary facilities.

For Sustainable Growth and Development

Recognizing that the two pillars of enhancing corporate value are continuous profit/asset value growth and contribution to solving social issues, we intend to keep emphasizing dialogue with our stakeholders as we advance on our initiatives.

I would like to ask for your continued support.





Investment Policy

Portfolio Composition Strategy

Investment Focusing on Premium Properties

MHR seeks to maintain the exceptional level of quality of its portfolio while aggressively expanding. To that end, MHR has established a high standard for "Premium Properties" which are to comprise at least 50% of the portfolio.

Premium properties = Located mainly in the central five wards of Tokyo (especially Minato-ku) + Large scale + High-grade specifications



^{*} Ratios are based on the acquisition price. * Tokyo area : Tokyo, Kanagawa, Chiba, Saitama

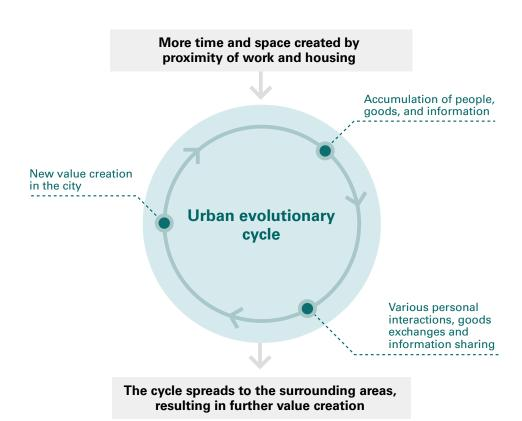
Premium Properties

Principal Use	Location	Scale			
Office buildings	Tokyo's five central wards and their vicinity	Gross floor area of 10,000 m ² or more per building Standard leasable floor area of 1,000 m ² or more			
Residential properties	Tokyo's five central wards (primarily in the "three-A" areas) and their vicinity	Gross floor area of 2,000 m ² or more per building			
	Department stores, downtown shopping centers, large specialty stores & retail complexes, etc.				
	Flourishing areas in Tokyo's five central wards and their vicinity	Gross floor area of 10,000 m ² or more per building			
Retail facilities	Street front luxury brand shops, etc.				
	Exclusive, well-known destinations such as the Ginza area and the Aoyama and Omotesando area	Gross floor area of 1,000 m ² or more per building			

Furthermore, for properties with type of use other than those mentioned above, whether such properties are considered premium properties will be decided after considering their unique characteristics and use. However, land with leasehold will be considered premium properties when the location and buildings on land with leasehold satisfies the conditions for premium properties.

Investment Focusing on Mixed-use Urban Spaces

MHR believes combining work, residential, recreation, rest and study in one area enhances customer satisfaction and asset value. MHR's investments focus on developments and properties in a mixed-use environment. Based on knowledge-based and information-based society, MHR believes the accumulation of people, goods and information in one area with a mixed use function would lead to further value creation and various synergies.



^{*} Tokyo's five central wards: Minato, Chiyoda, Chuo, Shinjuku and Shibuya ward

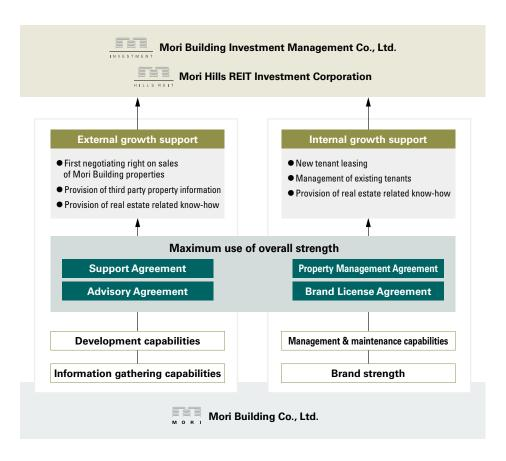
^{*} Three-A area: Akasaka and Roppongi area, Aoyama and Harajuku area and Azabu and Hiroo area

Investment Policy

Growth Strategy

Taking Advantage of the Mori Building Group's Comprehensive Expertise

The core of Mori Hills REIT's growth strategy is the proactive and maximum utilization of the real estate related know-how that the Mori Building Group has cultivated through property development, large-scale redevelopment, and property management operations.



Support Agreement

MHR and MIM have signed a support agreement with Mori Building Co., Ltd.

- First negotiating right on sales of Mori Building properties
- Provision of third party property information
- Other necessary support such as staffing

Advisory Agreement

MIM has signed an advisory agreement with Mori Building Co., Ltd.

- Provision of research-related functions
- Provision of advisory and auxiliary functions concerning property acquisition and asset management

Property Management Agreement

Leverage Mori Building Co., Ltd.'s PM capabilities

Brand License Agreement

Leverage Mori Building Co., Ltd.'s brand power and support functions

External growth strategy



Management Policy

Operation and Property Management Policy

In order to secure stable income from the portfolio in the medium to long term as well as maintain and grow asset value, MHR shall enhance satisfaction for the tenants of the real estate relating to the operating assets and obtain their trust in the medium to long term, and conduct its asset management operations in a rational, efficient and deliberate manner.

Leasing Management

Understanding of the market and the setting of appropriate terms

MHR shall maintain an understanding of the market relevant to the real estate relating to the operating assets by thoroughly analyzing the current conditions and future trends of supply and demand by geographic area and property use, with a particular focus on the characteristics, tenant needs and tenant trends at competing properties. In addition, MHR shall set the most appropriate rent and other terms after thoroughly understanding the characteristics of the real estate relating to the operating assets, including location, convenience of access to public transportation, customer mix and property age, as well as relative competitiveness in the market.

Attracting new tenants

Taking into consideration the "Understanding of the market and the setting of appropriate terms" set forth above, MHR shall consider the approach for attracting new tenants, and shall conduct appropriate marketing accordingly. Appropriate proposals shall be made to address potential new tenants' various needs, including adjusting the schedules of moving in, ascertaining the required facilities, adding new equipment and conducting interior renovations. In addition, rent levels shall be determined based on an overall determination of the potential tenant's creditworthiness, the ratio of the rent revenue to the overall portfolio and type of lease agreement (length of term and whether the term is fixed or not).

Tenant relations

MHR shall use its best efforts to provide appropriate responses and proposals by understanding tenant concerns and level of satisfaction with respect to the environment, cleanliness, aesthetics, safety, security and disaster countermeasures, as well as any inclinations towards expanding, reducing or changing their rented space, through daily communication and questionnaire survey (biennial). MHR shall recognize that high tenant satisfaction leads to a higher valuation in the real estate market for the real estate relating to the operating assets, as well as to attracting new tenants, and this point shall be appropriately reflected in the "day-to-day facility operation management" and "large-scale repairs and renovations". Regarding renewal or extension of lease agreements. MHR shall carefully consider the importance of this as a negotiation point to ensure stable earnings, and shall make appropriate proposals by understanding tenants' disposition. In addition, when a tenant moves out, appropriate negotiations on terms shall be conducted with a view to future tenants and taking into consideration contract terms, and appropriate renovation shall be undertaken

Leasing schemes

Based on an overall consideration of the conditions of each real estate property relating to the operating assets, stability of rent revenue and efficiency of operational management, MHR shall make appropriate use of different leasing schemes such as direct leases with tenants, pass-through master lease agreements and fixed rent master lease agreements.

Direct Lease

Rather than adopting a master lease, the fiduciary trust or MHR directly leases to the end tenant.

Master Lease

The fiduciary trust or MHR leases to the master lessee, who in turn leases to the end tenant.

- Pass Through Master Lease
 In this type of master lease, the rent paid by the
 master lessee and the rent paid by the end tenant
 are always the same amount.
- Fixed Master Lease
 In this type of master lease, the master lessee pays
 a fixed amount regardless of the amount paid by the
 end tenant to the master lessee.

Day-to-Day Management of Facility Operations

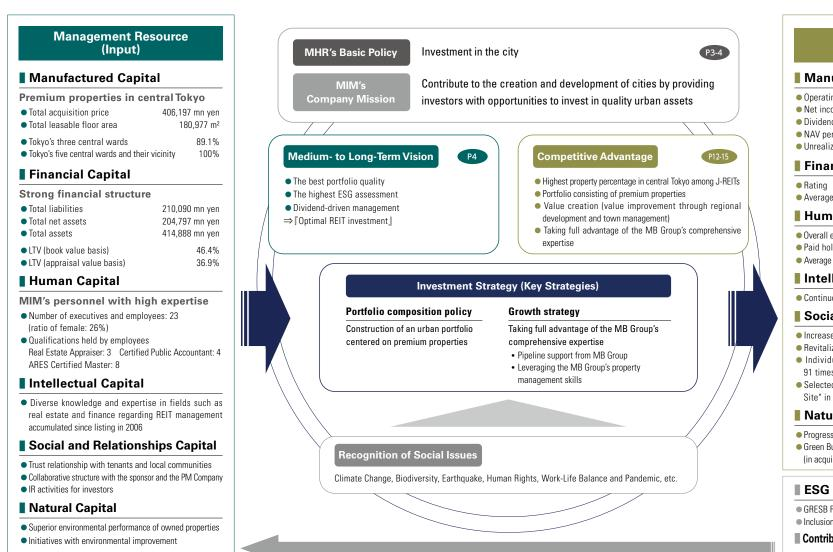
In addition to the facility management that is legally required of owners, MHR shall endeavor to conduct necessary facility management in order to increase tenant satisfaction, and to maintain and improve the physical, functional, and aesthetic quality of the real estate related to the operating assets. In addition, in order to strengthen the long-term platform for profitability of the real estate related to the operating assets and improve sustainability, MHR shall evaluate cost performance, ensure that operations and costs are appropriate, introduce the latest technology, and conduct rational and efficient operating management based on the asset management plan.

Large-scale Repairs and Renovations

MHR shall do its best to avoid the deterioration of the physical, functional, and aesthetic quality of the real estate relating to the operating assets that results from aging. As appropriate, large-scale repairs and renovations shall be conducted to add new functions and designs in order to strengthen the competitiveness of the real estate relating to the operating assets. The necessary items and timing of such large-scale repairs and renovations shall be listed in advance per property, and shall be conducted rationally, efficiently, and deliberately according to the asset management plan and asset management funding plan, after consideration of factors such as their balance within the overall portfolio, as well as their priority, evening-out of costs, and impact on existing tenants, while also factoring in sustainability.

Value Creation Process

Under the Basic Policy of "Investment in the city," MHR aims to contribute to the creation and development of cities and solving of social issues.

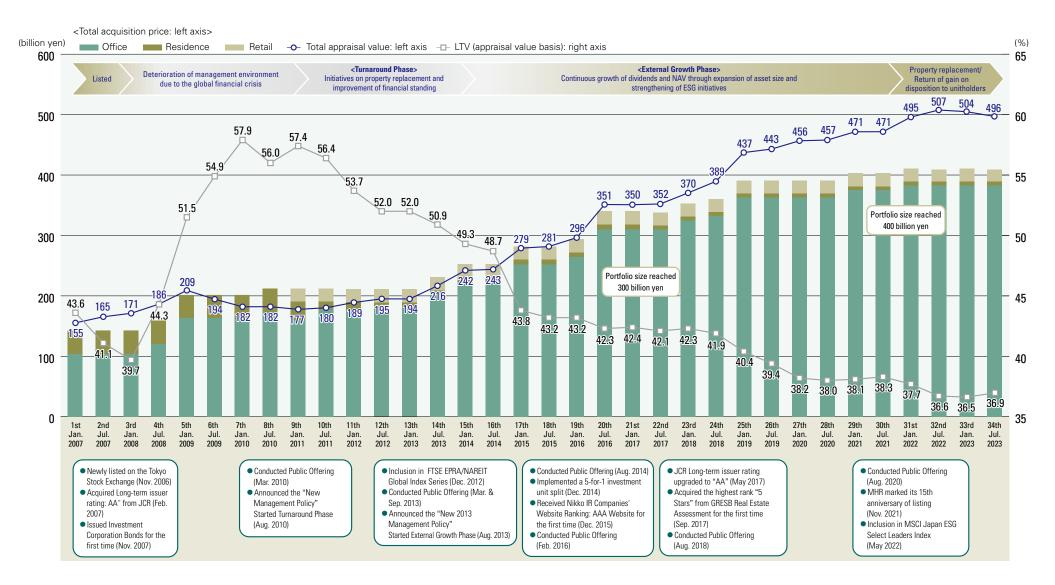


Created Value (Outcome) Manufactured Capital 11,215 mn yen Operating revenue Net income 6,423 mn yen Dividends per unit 3.352 ven/unit NAV per unit 162,209 yen/unit Unrealized capital gain 106 bn yen Financial Capital JCR: AA (Stable) Average interest rate 0.55% Human Capital Overall employee satisfaction score 4.1 (5-point scale) Paid holiday acquisition rate Average hours of training per year/employee 14.3 hours Intellectual Capital Continuous accumulation of intellectual capital Social and Relationships Capital Increase tenant satisfaction Revitalization of local communities • Individual meetings with institutional investors: 91 times (in 2022) Selected as Companies' Website Ranking "AAA Web Site" in FY2015-2022 (Nikko IR Co., Ltd.) Natural Capital Progress in the reduction of greenhouse gas emissions Green Building Certifications acquisition rate: 93.5% (in acquisition price) ■ ESG External Assessment GRESB Real Estate Assessment 4 Stars Inclusion in MSCI Japan ESG Select Leaders Index Contribution to the resolution of social issues

11

History (A History of Value Creation)

MHR and MIM aim to contribute to the realization of a sustainable society and maximization of unitholder value in the medium to long term by focusing on ESG (Environmental, Social and Governance) initiatives and investing in high-quality urban assets while striving to improve various social issues.

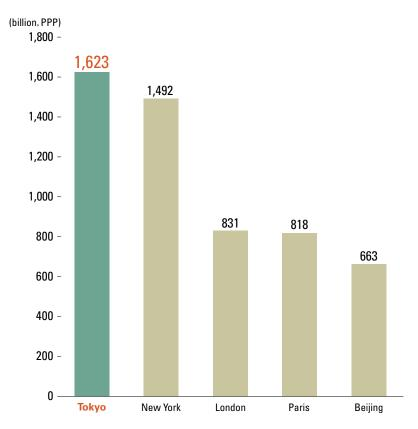


Attractiveness and Advantage of Central Tokyo

Among the major metropolitan areas in the world, the Tokyo metropolitan area has the largest GDP and population. According to "REDEFINING GLOBAL CITIES" by The BROOKINGS INSTITUTION, the GDP of the Tokyo metropolitan area in 2015 was the highest in the world, exceeding that of New York, London, Paris and Beijing. According to "World Urbanization Prospects: The 2018 Revision" of the United Nations Department of Economic and Social Affairs, the urban population of the Tokyo metropolitan area is among the highest level in the world in 2018 and 2030 (estimate).

GDP of Major Metropolitan Areas

(Note)



Population of Urban Concentration Areas

(in thousands)

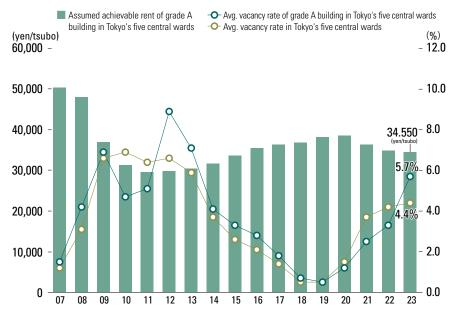
	As of July, 2018			2030 (Estimate)	
Rank	Urban concentraiton area	Population	Rank	Urban concentraiton area	Population
1	Tokyo (Japan)	37,468	1	Delhi (India)	38,939
2	Delhi (India)	28,514	2	Tokyo (Japan)	36,574
3	Shanghai (China)	25,582	3	Shanghai (China)	32,869
4	São Paulo (Brazil)	21,650	4	Dhaka (Bangladesh)	28,076
5	Mexico City (Mexico)	21,581	5	Cairo (Egypt)	25,517
6	Cairo (Egypt)	20,076	6	Mumbai (India)	24,572
7	Mumbai (India)	19,980	7	Beijing (China)	24,282
8	Beijing (China)	19,618	8	Mexico City (Mexico)	24,111
9	Dhaka (Bangladesh)	19,578	9	São Paulo (Brazil)	23,824
10	Osaka (Japan)	19,281	10	Kinshasa (Congo)	21,914

Attractiveness and Advantage of Central Tokyo

In the rental office building market in central Tokyo, due to the recovery of business sentiment after the global financial crisis, the vacancy rates continued to decrease to a level of 0.5% for grade A buildings in Tokyo's five central wards in 2019, and rents also maintained an upward trend. From 2020, vacancy rates have increased and rent levels softened due to the impact of the spread of COVID-19, but the average vacancy rate in Tokyo's five central wards saw a letup in its increase due in part to the recent space absorption reduction stemming from the spread of remote work having run its course. The average vacancy rate for grade A buildings in Tokyo's five central wards as of the end of June 2023 temporarily witnessed an accelerated rise due to the impact of the supply of newly constructed large buildings, but with high-quality office buildings in favorable locations continuing to steadily capture tenant demand, rent is holding firm and the vacancy rate is expected to improve going forward.

In addition, in terms of the land price level, the Tokyo metropolitan area exceeds other major metropolitan areas in Japan. Particularly, the range of increase has remained large in the wards of Tokyo and consistently exceeded the level in March 2005 until as of the end of March 2023, demonstrating competitive advantage in the maintenance and improvement of asset value.

Changes in Rents and Vacancy Rates for Office Buildings for Lease



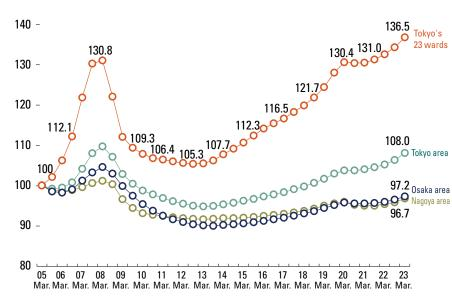
(Source) Prepared by the Asset Manager based on "Japan Office MarketView" by CBRE K.K.

1) Grade A buildings are buildings that are assessed by CBRE K.K. as being located either in well-established business districts or areas with high future potential mainly in Tokyo's five central wards, and generally are less than 15 years old, have a standard floor area of 500 tsubo or more, a total leasable area of 6,500 tsubo or more, and a total floor area of 10,000 tsubo or more.

Note 2) Vacancy rates are as of December 31 of the relevant year, Assumed achievable rent (which includes common service charges but does not include incentives such as free rent period) is calculated as the average of the assumed achievable rent for the three-month periods from January through March, April through June, July through September, and October through December.

For 2023, Vacancy rates are as of June 30. Assumed achievable rent is calculated for the three-month periods from April through June.

Trend in the Urban Land Price Index (Average of All Uses)



Source) Prepared by the Asset Manager based on "Urban Land Price Index" by Japan Real Estate Institute.

"Tokyo area" refers to the 31 municipalities, including the Tokyo wards area, that are built-up districts or suburban development districts under the Metropolitan Region Development Act (Act No. 83 of 1956. Including subsequent modifications). "Osaka area" refers to the 23 municipalities that are suburban development districts and built-up districts under the Kinki Region Development Act (Act No. 129 of 1963. Including subsequent modifications). "Nagoya area" refers to the 11 municipalities that are development districts under the Chubu Region Development and Improvement Act (Act No. 102 of 1966. Including subsequent modifications).

MHR's Competitive Advantage and Investment Strategy

MHR aims to further enhance the profitability and asset value of its portfolio through growth created by making targeted investment in the "City," while paying close attention to the competitiveness of the "City" concentrating on central Tokyo, and on the portfolio's ability to create value.

MHR makes full use of the comprehensive strengths of Mori Building Group, the sponsor, in the establishment of portfolio and management and operation of owned assets as well as the improvement of asset value through regional development and area management, and such efforts have led to MHR's competitive advantage.

1 Investment in central Tokyo

"Truly central and excellent location" even within central Tokyo

Even amidst Japan's declining population and changes in work styles that have been triggered by COVID-19, premium properties in central Tokyo that are "truly central" and in "excellent locations" are sure to capture office demand by functioning as headquarters

2 Investing in premium properties

Property with excellent facilities, earthquake resistance and environmental performance



Premium properties with excellent facilities, high earthquake resistance, and environmental performance that offer excellent convenience, comfort, and safety will provide competitive advantages, regardless of economic trends or the expansion of remote working that has been triggered by COVID-19

3 Value creation

Value improvement through regional development and area management



Invest in properties that can be expected to further improve profitability and asset value by continuously developing over time alongside the entire region through excellent regional development and area management, instead of only focusing on the value of individual properties

1 Investment in central Tokyo

MHR's portfolio consists mainly of properties located in "truly central and excellent locations" even within central Tokyo, and has the highest ratio of properties in central Tokyo among J-REITs on an acquisition price basis.





(2) Investing in premium properties

Consists of Premium properties with excellent facilities, high earthquake resistance, and environmental performance that offer excellent convenience, comfort, and safety (below are representative properties)

Property name	Gross floor area	Access from the nearest station	Number of shops & restaurants	Hotel (spa)	Conference Incubation Members' club	Cultural facility Observatory Interactive communication facility	Residential SA	Green coverage of the site
Roppongi Hills	758,203 m²	Connected to Roppongi Station	224	Grand Hyatt Tokyo (NAGOMI SPA AND FITNESS)	Academyhills Roppongi Hills Club	Mori Art Museum Tokyo City View TOHO Cinemas	Roppongi Hills Residence	30.8%
Toranomon Hills	791,825 m²	Connected to Toranomon Hills Station	170	Hotel Toranomon Hills Andaz Tokyo (AO SPA AND CLUB)	Toranomon Hills Forum ARCH	TOKYO NODE	Toranomon Hills Residential Tower	31.0% (Mori Tower)
ARK Hills	310,979 m²	2-minute walk from Roppongi 1-chome Station	54	ANA InterContinental (THANN SANCTUARY SPA AKASAKA)	KaleidoWorks ARK Hills Club	Suntory Hall	ARK Towers	42.1%
Atago Green Hills	151,106 m²	3-minute walk from Onarimon Station	18	(Atago Green Hills SPA)	_	_	Atago Green Hills Forest Tower	53.0%

MHR's Competitive Advantage and Investment Strategy

(3) Value creation

MHR invests in properties that can be expected to further improve profitability and asset value by continuously developing over time alongside the entire region through excellent regional development and area management, instead of only focusing on the value of individual properties.

In the three Hills areas, namely "Roppongi Hills," "ARK Hills" and "Toranomon Hills" where MHR's properties are located as well as their surrounding areas, various development projects by Mori Building, the sponsor, are in progress.

Developments around MHR's properties (Toranomon Hills area)



- With the addition of Toranomon Hills Station Tower following Toranomon Hills Mori Tower (completed in 2014), Toranomon Hills Business Tower (completed in 2020), and Toranomon Hills Residential Tower (completed in 2022), the Toranomon Hills will expand to a total area of approx. 7.5 ha and a total floor area of approx. 790,000 m². It is becoming an urban complex that integrates road, rail, and other transportation infrastructure, evolving and expanding into a true "International new urban center and a global business hub" with an impact comparable to that of Roppongi Hills.
- Toranomon Hills Station Tower is a 49-story, approx. 266 m super-high-rise mixed-use tower with world-class offices on approx. 3,306m² floor plates, retail facilities that support the lives of sophisticated global decision makers, and hotels that are making their Tokyo debut. In addition, TOKYO NODE, an interactive communication base with halls, galleries, an infinity pool, restaurants, and other facilities, is opening on the top floors, forming a hub for bringing innovation to the world.

Development around MHR's properties (Azabudai Hills: Opening on November 24, 2023)





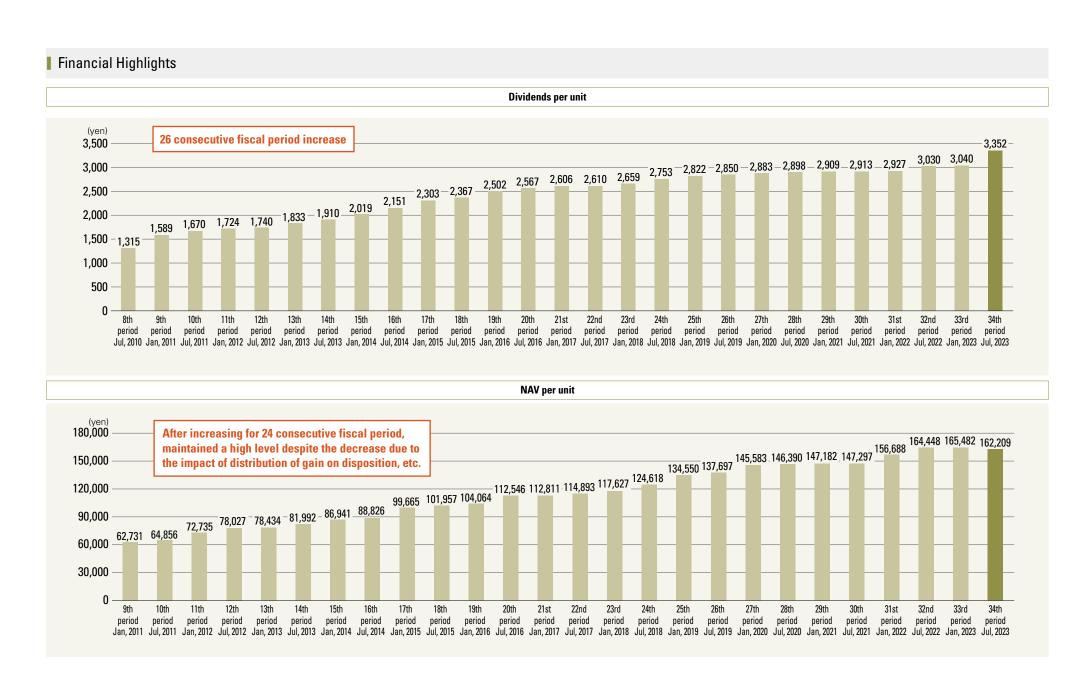






- Embracing the core concept of "Modern Urban Village", Azabudai Hills is set to become a "Green & Wellness" community, where people live
 harmoniously with nature and lead healthy and fulfilling lives. It will be an completely new city like no other in the world. It will cover an
 area of approx. 8.1 ha and will feature extensive landscaping totaling approx. 2.4 ha including an approx. 6,000 m² central square.
- Large central square of approx. 6,000 m² is set in the center of the city and various city functions such as offices, residences, hotel, an
 international school, retail facilities and cultural facilities will be tightly integrated.
- Total floor area will be approx. 861,700 m², with approx. 214,500 m² of office space, approx. 1,400 residential units. Approx. 20,000 office workers and approx. 30 million people per year are expected to visit.
- Mori JP Tower will soar 64 stories and approx. 330m in height. Offices in Mori JP Tower, the Residence B and the Garden Plaza B will
 encourage free and creative work.

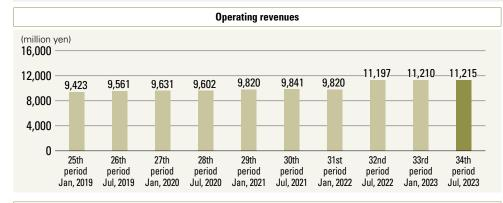
Financial and Non-Financial Highlights

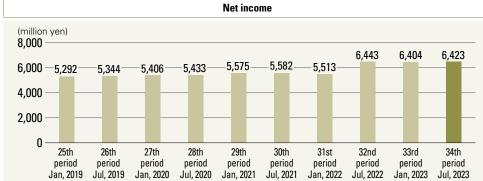


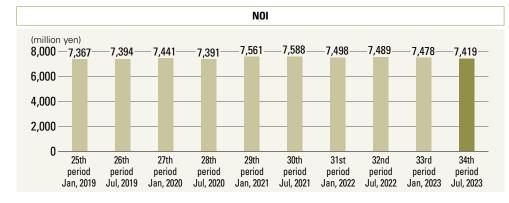
Contents

Financial and Non-Financial Highlights

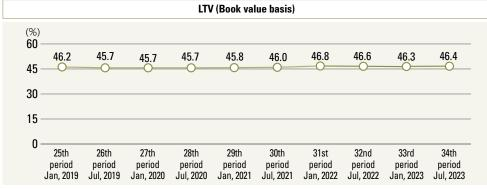
Financial Highlights

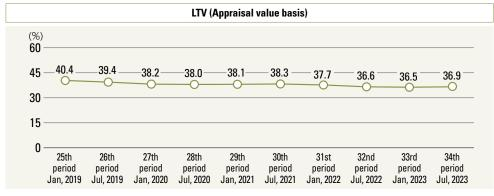






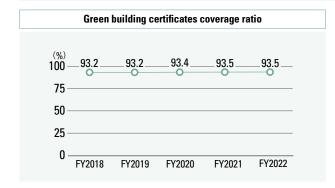


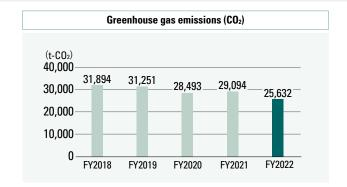


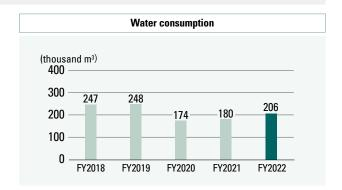


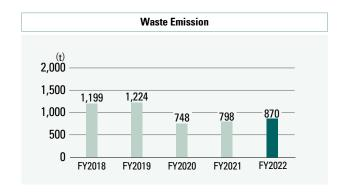
Financial and Non-Financial Highlights

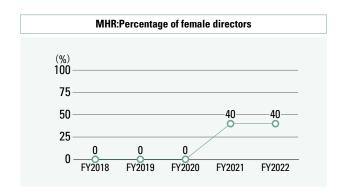
Non-Financial Highlights

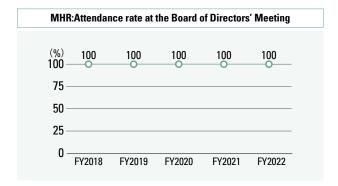


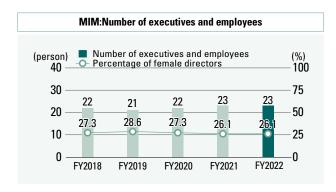


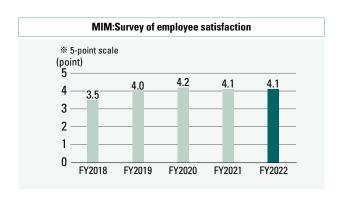


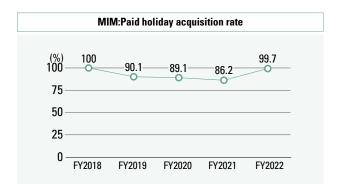












Contents

Risks and Opportunities

MHR acts appropriately by assessing highly important risks as well as implements initiatives towards the realization of continuous value creation and growth by regarding them as its business opportunities.

Risk items	Risk contents and impacts	Countermeasures against risks and opportunities
Risk of market fluctuation	 Risk of decrease in rental income due to the deterioration of real estate market conditions Risk of deterioration of financial standing due to the decline in asset value of owned real estate Risk of increase in fundraising costs due to the fluctuation of financial market 	 Investment in "premium properties in central Tokyo" that can expect high profitability and asset value to be maintained regardless of the market environment Maintenance of strong financial standing and high financial ratings Acquisition of a strong sense of trust from unitholders due to the maintenance and improvement of profitability and asset value over the long term
Risk of population decline Risk of change in work style	 Risk of decline in office demand due to population decline and spread of remote work triggered by COVID-19 	 Investment in "premium properties in central Tokyo" that can surely capture office demand by functioning as headquarters even amid population decline and the spread of remote work Securement of further competitive advantage through the provision of excellent management and operation meeting tenant needs, in addition to investments in "premium properties in central Tokyo" with excellent convenience, comfort and safety
Risk of aged-related deterioration of owned properties	Risk of decline in tenant demand due to the aging of buildings	 Implementation of construction work for optimum maintenance of asset value based on Mori Building Group's management record over many years
Earthquake risk	 Risk of decrease in asset value, increase in repair costs and loss of rent during repair period due to the damage to buildings caused by earthquakes 	 Investment in properties with low PML and excellent earthquake resistance Capturing of tenant demand by owning properties with high earthquake resistance and excellent BCP measures
Climate change risk	 Risk of decrease in asset value, increase in repair costs and loss of rent during repair period due to the damage to buildings caused by the intensification of abnormal weather attributable to climate change Risk of introduction of carbon tax due to the tightening of laws and regulations 	 Investment in properties with excellent environmental performance, acquisition of green building certifications and promotion of reduction of greenhouse gas Investment in properties located in areas with low risk of flood Capturing of tenant demand by owning properties with low risk of climate change and excellent environmental performance
ESG-related risk	 Risk of decline in evaluation and increase in fundraising costs in the capital market for companies with low ESG ratings as a result of increasing interest in ESG 	 Initiatives for the improvement of external evaluation of ESG, and proactive information dissemination Improvement of evaluation and decline in fundraising costs in the capital market as a company with high ratings on ESG
Risk related to human resources	 Risk of decline in performance of MHR due to the failure of securing and training talented personnel and enabling them to fully demonstrate their skills at MIM 	 Setting of effective human resource development programs (evaluation and feedback, training system, support for qualification acquisition, etc.) Development of an excellent working environment where each employee can fully demonstrate their skills Implementation of employee satisfaction survey and continuous improvement of issues
Compliance-related risk	 Risk of loss of trust due to the violation of compliance in business execution 	 Acquisition of a strong sense of trust from stakeholders by appropriately implementing measures such as the establishment of effective internal control, thorough compliance, and checking and improvement of issues through internal audit

20



Sustainability Management



Approach and System

Mori Hills REIT Investment Corporation (MHR) and Mori Building Investment Management Co., Ltd. (MIM), the asset manager, aim to contribute to the creation and development of cities by providing investment opportunities in high-quality urban assets to investors while maximizing unitholder value through investment focused on the competitiveness and ability to create value of the "City," as stated in the Basic Policy and Company Mission of MHR and MIM.

Society today is faced with various challenges, and companies are expected to contribute to solving these issues as they conduct business activities. We believe that working on these issues will in fact lead to increasing our competitiveness.

MHR and MIM aim to contribute to the realization of a sustainable society and maximization of unitholder value in the medium to long term by focusing on ESG (Environmental, Social and Governance) initiatives and investing in high-quality urban assets while striving to improve various social issues.

Promotion of sustainability-related operations requires initiatives that involve the whole supply chain. We will pursue joint initiatives with various stakeholders while sharing a sense of values with them.

Sustainability Promotion System

Our operations connected to sustainability are promoted primarily by the Sustainability Committee established by MIM.

The Chairperson of the Committee is the President & CEO while Managing Director, all general managers and some planning department staff comprise the committeepersons. Various initiatives are implemented based on the Sustainability Promotion Program which is established every fiscal year.

In principle, the Committee meets twice a year and formulates policies and the content of the Sustainability Promotion Program, monitors progress of programs, deliberates on various suggestions from departments, etc. in light of social conditions and the operating status of

The President & CEO approves the policies and promotion programs, constantly monitors the thorough promotion of sustainability, and establishes and maintains a sustainability promotion structure as a responsible party in promoting sustainability.

Moreover, sustainability-related efforts are reported on periodically to the Board of Directors of both MHR and MIM.

Each Board oversees the status of initiatives for important issues related to ESG and the status of compliance and risk management.

Initiatives throughout the Entire Supply Chain

Promotion of sustainability operations, whether environmental or social, requires initiatives that involve the whole supply chain. We believe that joint initiatives with various stakeholders with aligned values are necessary.

By actively stimulating interactive communication with stakeholders such as tenants, local residents, property management companies and with our sponsor Mori Building, and by aligning our values, we aim to contribute to the realization of a sustainable society.

Important ESG Issues (Materiality)

Materiality Identification Process

MHR identified areas of Materiality in 2020 through the following process. It referenced the Sustainable Development Goals (SDGs)*1 adopted by the UN in 2015 as global targets.

STEP 1 Issue Selection

Referring to the SDGs*¹, ISO 26000*², the GRI Standards*³, ESG evaluation organizations, and the GRESB evaluation criteria, etc., 56 issues were selected for consideration.

STEP 2 Issue Importance Evaluation

The issues selected in step 1 were then evaluated and prioritized through the two perspectives of "importance to MHR" and "importance to stakeholders," and a proposal of important issues (a critical issue matrix) was prepared.

STEP 3 Confirmation of Validity

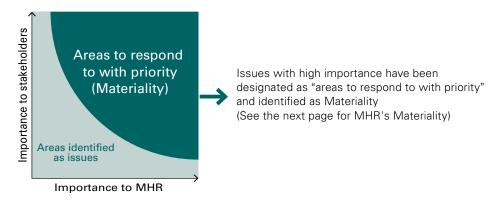
The validity of these proposed important issues was then confirmed by comparing them with important issues of other companies in the same industry, key indicators of ESG evaluation organizations, and the SASB*4 standards, in addition to exchanging options with external consultants.

STEP 4 Identification of Important Issues

Following deliberation concerning the validated proposed important issues at the Sustainability Committee established at MIM, important issues related to ESG were identified for MHR.

- *1 The SDGs (Sustainable Development Goals) are 17 goals included in the Agenda 2030 for Sustainable Development which was adopted by the United Nations Sustainable Development Summit held in September 2015.
- *2 ISO 26000 is an international standard for organizational social responsibility published in 2010 by the International Organization for Standardization (ISO).
- *3 The GRI Standards is an international standard related to sustainability reporting established in 2016 by Global Reporting Initiative (GRI), an international non-profit organization.
- *4 SASB (Sustainability Accounting Standards Board) is a U.S. non-governmental organization that proposes standards for sustainability information disclosure for companies. SASB develops sector-specific and industry-specific sustainability accounting standards (SASB standards) for companies for when they disclose sustainability information to investors.

Depiction of Evaluating the Importance of Issues (Critical Issue Matrix)



SDG Efforts

In order to further promote ESG-focused management, MHR has identified areas of Materiality to prioritize and made clear highly relevant SDG targets.

It aims to contribute to achieving a sustainable society by strengthening its response to SDG and other social issues while maintaining and improving its business competitiveness.

































About Us

Message from the Management

Policy and Strategy Sustainability Management E: Environment Initiatives S: Social Initiatives G: Governance Initiatives

Data

Contents

Find A Page

Important ESG Issues (Materiality)

MHR's Materiality

	Materiality	Main Initiatives	Main related SDGs	Related Information
E	 Reduce greenhouse gas emissions and promote energy saving at owned properties Use of renewable energy 	 Participate in Japan Climate Initiative Support the TCFD recommendations Promote energy savings (such as introducing the energy saving technologies) Expand use of renewable energy 	7 common 9 three-banks 11 common 13 cms 13 cms A A A A A A A A A	P28-35
	Coexist with nature	 Promote greenery and take measures against heat island Protection of biodiversity 	11 MANUAL TO 15 Mins	P35 P38
<u> </u>	 Response to sustainability certifications 	 Various initiatives to obtain Green Building certifications and make improvements Implement training regarding Green Building 	7 summer 11 sectionary 12 section 13 section 13 section 13 section 15 section 16 section 16 section 17 section 18 section	P26-27
	 BCP measures (disaster prevention and building resilience) Tenants' health, comfort and convenience 	 Enhance BCP Measures Strengthen emergency management systems and implement general disaster-readiness training Initiative for barrier-free access Due diligence when acquiring real estate Conduct Tenant Satisfaction Survey 	3 SERVICE NAME OF THE PROPERTY	P9 P45-46 P48-50
S Social	Respect for human rights Promote diversity	 Create an appropriate environment for a whistleblower system Implement human rights and diversity training (including LGBT) Create a pleasant working environment for women 	5 mm 10 mm 1	P40-41
	● Talent development	 Provide personnel evaluations and feedback from diverse perspectives including compliance and ESG initiatives Provide various course-based training and qualification acquisition systems 	4 mars	P42-43
	 Promote a healthy and comfortable work environment and improve employee's work/life balance Increase employee's satisfaction 	 Promote paid holiday acquisition and overtime work reduction Maintain systems for employee safety and health management Implement health checks Conduct Employee Satisfaction Survey 	3 manual 8 married	P44
	Mutual communication with Stakeholders	(See P39 "Stakeholder Engagement")	17 menons	P39
G Governance	 Strive for fair and effective corporate governance Adhere to compliance and corporate ethics Prevent conflict-of-interest transactions Identify risks and manage responses Respond to requests for ESG information disclosure 	 Implement evaluation of the effectiveness of the board of directors Conduct compliance training including fraud prevention Regularly expose risks, as well as monitor and respond to risks appropriately Enhance ESG information disclosure on the website Issuance of Integrated Report 	16 recursion of the control of the c	P55-61

KPIs/Targets

KPIs/Targets

MHR has identified key issues relating to ESG (Materiality) and set key performance indicators (KPIs) and targets for each issue.

By regularly tracking and analyzing our performance in relation to these targets and implementing any measures that are required, we aim to resolve issues with the goal of achieving a sustainable society while maximizing value for our investors in the medium to long term.

	Materiality	Item	Target	Information of Achievements	
	 Response to sustainability certifications 	• Green building certification	(Short-term) Maintain a certified property rate of 90% or more (by FY 2024, based on acquisition price) (Long-term) Maintain a certified property rate of 90% or more (by FY 2030, based on acquisition price)	Green Building Certification	
Е	Reduce greenhouse gas emissionsPromote energy saving at owned properties	 Reduction in greenhouse gas emissions (vs. FY 2019) 	(Medium-term) 50% reduction (by FY 2030, based on total amount) (Long-term) Net-Zero (by FY 2050, based on total amount)	Climate Change	
Environment	Use of renewable energy	Usage of renewable energy	(No quantitative target: item to be verified)		
	Coexist with nature	• Green ratio (key facilities)	(No quantitative target : item to be verified)	Increasing Greenery and Biodiversity	
	_	Reduction in water use (vs. FY 2013)	10% reduction (by FY 2030, based on intensity)	Resource Recycling	
	_	 Recycling rate 	75% or more (by FY 2030)	(Water and Waste)	
	Talent development	 Training hours Subsidy system for qualifications 	(No quantitative target: item to be verified)		
	 Increase employee's satisfaction Employee satisfaction survey (by third-party organizations) 		Overall satisfaction level: 3.5 or more per year (max. = 5.0)		
	Promote diversity	Diversity-related training for all employees	Once every 2 years	Initiatives with Employees	
	• Fromote diversity	 Ratio of female managers 	(No quantitative target : item to be verified)		
	 Respect for human rights 	 Training on human rights, bullying, and harassment 	Once every 2 years		
S	nespection numan rights	 Number of cases reported on labor issues, discrimination and harassment 	(No quantitative target: item to be verified)		
Social	 Promote a healthy and comfortable work 	 Health check participation rate 	100% every year		
	environment and improve employee's work /	Paid leave usage rate	85% or more every year		
	life balance	Overtime hours	Less than 15 hours per month (annual average)		
IM,	BCP measures	Portfolio PML	(No quantitative target: item to be verified)	Initiatives with	
	(disaster prevention and building resilience)	 General disaster-readiness training 	Twice a year	Tenants and Local Communities	
	Tenants' health, comfort and convenience	Tenant satisfaction survey	Office: once every 2 years	Local Communities	
	Mutual communication with stakeholders	 IR-Activities and HP external evaluation 	(No quantitative target: item to be verified)	Initiatives with Investors	
_	Strive for fair and effective	Ratio of female executives	Maintain 30% or more	Corporate	
G	corporate governance	Board meeting attendance rate	(No quantitative target: item to be verified)	Governance	
Governance		Compliance training	(No quantitative target: item to be verified)		
	 Adhere to compliance and corporate ethics 	Number of cases of exposure related to fraud and corruption	(No quantitative target: item to be verified)	Compliance and Corporate Ethics	
		 Number of cases of whistleblowing 	(No quantitative target: item to be verified)	30. po. aco 2030	

Contents

External Assessment

GRESB

Acquired an evaluation of "4 Stars" in GRESB Rating

In the 2023 GRESB Real Estate Assessment, MHR received a "4 Stars" in GRESB Rating, which is based on GRESB Overall Score and its quintile position relative to global participants. It also won a "Green Star" designation for the twelfth consecutive year by achieving high performance



both in "Management Component" that evaluates policies and organizational structure for ESG promotion, and "Performance Component" that assesses environmental performance and tenant engagement of properties owned.

GRESB is an annual benchmarking assessment to measure ESG (Environmental, Social and Governance) integration of real estate companies and funds, as well as the name of the organization which runs the assessment. It was founded in 2009 by a group of major European pension funds who played leading roles in launching Principles for Responsible Investment (PRI).

MSCI ESG

Inclusion in MSCI Japan ESG Select Leaders Index

MHR has been selected as a constituent of the MSCI Japan ESG Select Leaders Index, provided by MSCI. This index is composed of companies selected by MSCI from among the constituents of the MSCI Japan IMI Index for excellence in ESG initiatives, and has been selected by the Government Pension Investment Fund (GPIF) for its passive management index.

2023 CONSTITUENT MSCI JAPAN ESG SELECT LEADERS INDEX

DISCLAIMER

THE INCLUSION OF MHR IN ANY MSCI INDEX, AND THE USE OF MSCI LOGOS, TRADEMARKS, SERVICE MARKS OR INDEX NAMES HEREIN, DO NOT CONSTITUTE A SPONSORSHIP, ENDORSEMENT OR PROMOTION OF MHR BY MSCI OR ANY OF ITS AFFILIATES. THE MSCI INDEXES ARE THE EXCLUSIVE PROPERTY OF MSCI. MSCI AND THE MSCI INDEX NAMES AND LOGOS ARE TRADEMARKS OR SERVICE MARKS OF MSCI OR ITS AFFILIATES.

FTSE Russell

Inclusion in "FTSE4Good Index Series"

FTSE Russell (the trading name of FTSE International Limited and Frank Russell Company) confirms that MHR has been independently assessed according to the FTSE4Good criteria, and has satisfied the requirements to become a constituent of the FTSE4Good Index Series. Created



FTSE4Good

by the global index provider FTSE Russell, the FTSE4Good Index Series is designed to measure the performance of companies demonstrating strong Environmental, Social and Governance (ESG) practices. The FTSE4Good indices are used by a wide variety of market participants to create and assess responsible investment funds and other products.


For details of FTSE4Good Index Series https://www.lseg.com/en/ftse-russell/indices/ftse4good

25





Environment Initiatives



Environment

Environment Management System (EMS)

In order to move toward the realization of a sustainable society, MIM builds and operates its own Environmental Management System (EMS) to continuously address various environmental issues.

MIM operates and reviews EMS through the "Sustainability Committee" which is responsible for planning, framing, promotion and management of sustainability initiatives in general.

Organizational chart of Sustainability Promotion

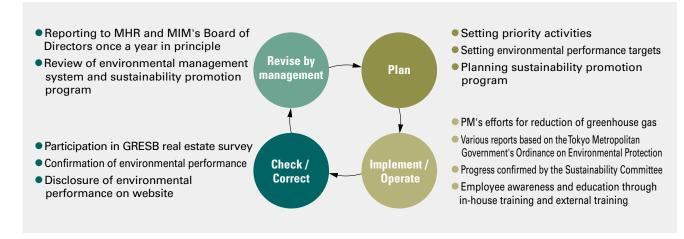


Outline of Environmental Management System

Environment Management System

- 1-1. Company Mission and Environmental Policy and Position
- 2-1. Purpose and Operation of Environmental Management System (EMS)
- 2-2. Sustainability Promotion System
- 3-1. Priority Activities and Environmental Performance Targets
- 3-2. Sustainability Promotion Program
- 4-1. Talent Development/Capacity Development
- 4-2. Communication with Inside and Outside
- 5-1. Monitoring/Measuring/Analyzing and Recording of **Environmental Performance**
- 5-2. Review of Sustainability Promotion Program and EMS

Conceptual diagram of PDCA cycle



Green Building Certification

Policy and Approach

MHR aims to contribute to the realization of a sustainable society and maximization of unitholder value in the medium to long term by investing in highquality urban assets while striving to improve various environmental and social performance levels.

MIM obtains a third-party sustainability evaluation in order to better understand its own achievement level and uses this as a benchmark for further improvement.

MIM has established the following objectives and is taking action to acquire Green Building Certifications.

Objective and Performance of Green Building Certificates Coverage Ratio obiective Maintain over (FY 2030) Short-range objective Maintain over (FY 2024)

Performance (As of July 31, 2023) 93.5%

(in acquisition price)

(in leasable floor

(As of July 31, 2023)

Performance (reference)

(in number of properties: 8/10 properties)

Green Building Certification

Acquisition of Highest Rank in CASBEE Real Estate Certification System

The Comprehensive Assessment System for Built Environment Efficiency (CASBEE) was established under the leadership of the Ministry of Land, Infrastructure, Transport and Tourism to appropriately identify and evaluate profit-oriented real estate such as office buildings which are well managed and have high environmental performance and value.

CASBEE Real Estate Certification System evaluates five categories, namely "energy and greenhouse gases," "water," "resource use and safety," "biodiversity and site" and "indoor environment," considering indices that are common around the globe such as LEED, an international environmental certification system.

MHR acquired rank S (the highest rank) ratings for Roppongi Hills Mori Tower, ARK Mori Building, Toranomon Hills Mori Tower, Atago Green Hills MORI Tower, Holland Hills Mori Tower and Koraku Mori Building and a rank A (the second highest rank) ratings for Akasaka Tameike Tower.

Acquired Highest Rank in DBJ Green Building Certification

DBJ Green Building Certification Program was launched by DBJ in April, 2011 for the purpose of supporting the properties which give proper care to environment and society (Green Building).

The program evaluates, certifies and supports properties which are required by society and the economy. It makes comprehensive assessment of properties, while evaluating various factors which range from properties' environmental features to their communication with stakeholders. such as disaster prevention and proper care for surrounding communities.





ARK Hills South Tower

ARK Hills South Tower acquired certification ranking of "Properties with exceptionally high class environmental & social awareness," the second highest rank.

CASBEE-Certified Portfolio Buildings





Roppongi Hills ARK Mori Mori Tower Building



Toranomon Hills Mori Tower MORI Tower





Atago Green Hills Holland Hills **Mori Tower**



Koraku Mori Building



Akasaka Tameike Tower

^{*} Excluding Laforet Harajuku (Land)

Green Building Certification

Approach to Green Building of Uncertified Properties

MHR promotes energy conservation through initiatives such as replacement of LED lighting in common areas and repair work of air-conditioning at Roppongi First Plaza, Roppongi View Tower and Akasaka Tameike Tower (residential).

MHR also makes active efforts to reduce environmental loads through proper separation and disposal of waste.

Roppongi View Tower: Renovation of common area with LED lighting



Before renovation

After renovation

Green Building Training and Qualifications

MIM regularly conducts training for all employees to improve knowledge and understanding of green buildings.

Furthermore, MIM encourages its employees to take the following qualifications and lecture classes and assists with the expenses in order to improve the management's ability to help society mitigate the current burdens being placed on the environment.

- CASBEE-AP for Real Estate
- Energy Management Seminar on the Energy Saving Law
- Introductory Seminar of "Tokyo Cap-and-Trade Program" for Newly Assigned Managers and Members in Charge

Policy and Approach

Greenhouse gas emissions have been increasing steadily and it is believed that global warming will affect long-term changes to the climate and in fact is already causing various types of abnormal weather.

Working to reduce greenhouse gas emissions and engaging in other measures against global warming will contribute to easing the impact on the climate. Moreover, providing real estate properties with excellent functionality in terms of addressing these challenges is likely to engender more positive opinion and stronger support from tenants and this will lead to the enhanced competitiveness of the portfolio.

MHR and MIM will aim to match compact cities compounded with multifaceted urban functions together with the various high energyefficient systems to realize cities with excellent environmental efficiency.

Through comprehensive and high-quality management of these urban areas, we will continue our efforts to reduce carbon emissions and engage in initiatives to counter global warming and climate change.

Objective and Performance of Reduction in Greenhouse Gas Emissions



(FY 2050)

Net-zero

Mediumterm target (FY 2030)

(total amount basis: vs FY 2019)

Performance (FY 2022) (total amount basis: vs FY 2019)

External Initiatives

The Japan Climate Initiative (JCI)

Mori Building Investment Management Co., Ltd. (MIM), which is MHR's asset management company, joined the Japan Climate Initiative (JCI) in October 2020, supporting its founding declaration. As a member of JCI, MIM aims to realize the decarbonized society envisioned by the Paris Agreement by taking in the experiences of companies, local governments, and others who have implemented climate change initiatives with a pioneering spirit and putting them into practice.

The Investment Trusts Association, Japan (JITA)

JITA, of which MIM is a member, formulated the Asset Management Business Declaration 2020, which states that its social mission is to support the realization of a sustainable society with a high quality of life while

addressing social issues such as climate change through investment activities. MIM's views are aligned with those of JITA, and we are striving to tackle climate change by investing in and operating environmentally friendly real estate.

Support for / Response to the TCFD Recommendations

MIM announced in May 2020 its support for the recommendations issued in June 2017 by TCFD (The Financial Stability Board's Task Force on Climate-related Financial Disclosures), which was established by The Financial Stability Board (FSB).

MIM will press ahead with risk management and initiatives for climate change based on the recommendations and carry out information disclosure.



TCFD-Based Information Disclosure Table

	TCFD Recommendation Summary	MHR's Disclosed Information & Location	
[Governance]	Describe the board's oversight of climate-related risks and opportunities	P6 Message from the Management	
Disclose the organization's governance around climate- related risks and opportunities	Describe management's role in assessing and managing climate-related risks and opportunities	P20 Sustainability Management P30 Governance -Promotion and Supervisory System-	
[Strategy] Disclose the actual and potential	Describe the climate-related risks and opportunities the organization has identified over the short, medium, and long term	DOM 00	
impacts of climate-related risks and opportunities on the	Describe the impact of climate-related risks and opportunities on the organization's businesses, strategy, and financial planning	P31-33 Strategy -Climate-Related Scenario Analysis-	
organization's businesses, strategy, and financial planning	Describe the resilience of the organization's strategy, taking into consideration different climate-related scenarios, including a 2°C or lower scenario	Allalysis-	
[Risk Management]	Describe the organization's processes for identifying and assessing climate-related risks	P20 Sustainability Management P30 Risk Management	
Disclose how the organization	Describe the organization's processes for managing climate-related risks		
identifies, assesses, and manages climate-related risks	Describe how processes for identifying, assessing, and managing climate-related risks are integrated into the organization's overall risk management	-Climate Change Risk Management-	
[Metrics and Targets]	Disclose the metrics used by the organization to assess climate-related risks and opportunities in line with its strategy and risk management process	P26 Objective and Performance of Green Building Certificates Coverage Ratio P28 Objective and Performance of Reduction in Greenhouse Gas Emissions	
Disclose the metrics and targets used to assess and manage climate-related risks and opportunities	Disclose Scope 1, Scope 2 and, if applicable, Scope 3 greenhouse gas (GHG) emissions and the related risks	P29 Carbon Dioxide Emission and Intensity	
	Describe the targets used by the organization to manage climate-related risks and opportunities and performance against targets	P26 Objective and Performance of Green Building Certificates Coverage Ratio P28 Objective and Performance of Reduction in Greenhouse Gas Emissions	

Contents

Climate Change

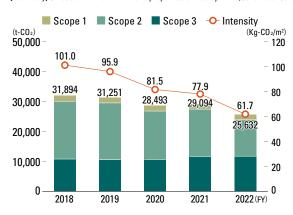
Indicators and Targets -Reduction in Greenhouse Gas Emissions-

MHR revised its targets in June 2022 to promote further reduction.

We aim to reduce CO₂ emissions of MHR's and MIM's offices and properties owned by MHR (total emissions: Scopes 1, 2 and 3) by 50% by FY 2030 when compared with FY 2019 as the baseline year and achieve net-zero emissions by FY 2050.

Carbon Dioxide Emission and Intensity

Figures, with certain exceptions, are verified and validated by an independent third party. Scope 1 is entirely CO₂. [Boundary] Offices of MHR and MIM and properties owned by MHR (Cover rate: See the table below)



	FY2018	FY2019	FY2020	FY2021	FY2022
Scope 1 (t-CO ₂)	1,843	1,767	1,718	1,696	1,755
Scope 2 (t-CO ₂)	19,285	18,952	16,151	15,770	12,145
Scope 3 (t-CO ₂)	10,766	10,531	10,624	11,627	11,732
O Intensity (Kg-CO ₂ /m²)	101.0	95.9	81.5	77.9	61.7
Verification / Guarantee rate (%)	77.4	77.4	77.7	78.2	78.3
Cover rate (%)	87.4	87.6	87.8	88.0	88.1

- * Carbon dioxide emissions are calculated based on the "Manual for Calculating and Reporting Greenhouse Gas Emissions" by the Ministry of the Environment and the Ministry of Economy, Trade and Industry.
- * Intensity is calculated by dividing the carbon dioxide emissions (Scope1, 2 & 3) by the calculated total
- * For Scope 3, the calculation target was expanded in accordance with the above manual starting in FY 2020. The figures for FY 2019 and before were changed in accordance with the new standard.

Scope 3 Emissions by Category [Boundary] Offices of MHR and MIM and properties owned by MHR

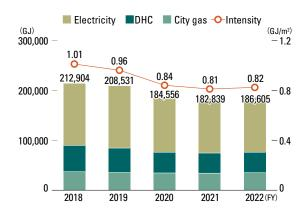
(L	Init	: t-	CC	2
----	------	------	----	---

Category	FY2018	FY2019	FY2020	FY2021	FY2022
1. Purchased goods & services	2,538	2,686	2,677	2,833	3,322
2. Capital goods	2,891	2,606	3,632	4,479	3,955
3. Fuel-and-energy-related activities (not included in scope 1 or scope 2)	4,490	4,366	3,810	3,770	3,842
4. Upstream transportation & distribution	0	0	0	0	0
5. Waste generated in operations	831	862	495	537	604
6. Business travel	7	3	0	0	0
7. Employee commuting	5	5	6	6	6

^{*} Calculated based on the "Basic Guidelines on Accounting for Greenhouse Gas Emissions Throughout the Supply Chain" by the Ministry for the Environment. In the case of categories not included above, either there is no emission source, or they were included in the calculations for Scope 1 and 2.

Energy Usage and Intensity

[Boundary] Offices of MHR and MIM and properties owned by MHR (Cover rate: See the table below)



	FY2018	FY2019	FY2020	FY2021	FY2022
Electricity (GJ)	123,286	124,251	108,796	108,503	110,368
■ DHC (GJ)	52,658	48,837	41,302	40,318	41,039
City gas (GJ)	36,959	35,443	34,456	34,016	35,197
O Intensity (GJ/m²)	1.01	0.96	0.84	0.81	0.82
Verification / Guarantee rate (%)	77.4	77.4	77.7	78.2	78.3
Cover rate (%)	87.4	87.6	87.8	88.0	88.1

^{*} The energy usage of city gas is calculated by multiplying the amount of city gas used by the unit calorific value specified in the "Manual for Calculating and Reporting Greenhouse Gas Emissions" by the Ministry of the Environment and the Ministry of Economy, Trade and Industry.

Also, intensity is calculated by dividing the energy usage by the calculated total floor area.

Governance -Promotion and Supervisory System-

As to initiatives concerning climate change, the Sustainability Committee established at MIM plays a central role in conducting risk management, drawing up policies and programs, monitoring progress and such.

The Sustainability Committee, chaired and supervised by the president of the asset manager and comprised of Managing Director, all general managers and some planning department staff, aims to promote company-wide measures.

In principle, the Board of Directors of MHR and MIM receive reports on risk management and progress status of programs concerning climate change from the Sustainability Committee once a year, and together they supervise all risks by reviewing the effects of risk management processes and giving directions for new actions as necessary.

Matters reported at the Board of Directors

MHR's Board of Directors (at its fifth meeting in the fiscal period ending July 2022) and MIM's Board of Directors (at its third meeting in FY 2022) reported on the results of ESG evaluations conducted by external organizations and revision of GHG reduction targets, and discussed future measures.

Risk Management - Climate Change Risk Management-

MHR has established a project team for climate changerelated risks led by the President & CEO of MIM as a management structure independent from company-wide risk management, and the top leadership takes it upon themselves to actively supervise the entire company with a broad, long-term perspective.

After supporting the TCFD's May 2020 recommendations, we once again identified the risks and opportunities for MHR presented by climate change. That fall, along with grasping

the impact of those risks and opportunities on the business of MHR and MIM, we analyzed scenarios to see whether we needed to revise our strategy, and exposed particularly important risks based on likelihood, timing and financial impact assessment.

Based on the results of this analysis, the Sustainability Committee will formulate plans and programs and monitor progress to step up current measures.

Internal Carbon Pricing

We have set an internal carbon price (10,000 yen/t-CO₂) that we use as a reference for investment decisions and energy-saving construction and that connects to preventing global warming and climate change.

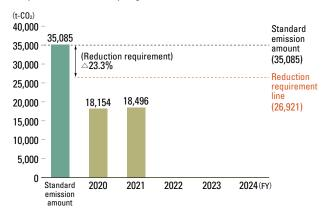
When considering investing in a new property, we apply our internal carbon price to the property's CO₂ emissions to calculate income and expenditure and use this as a reference for appraisal and investment decisions.

Furthermore, when the amount of CO₂ emissions reduced by energy-saving renovations (HVAC replacement, LED conversion, etc.) is clear, we apply our internal carbon price to that amount as a reference to decide whether to undertake these renovations.

Adaptation to Public Policy/ Regulations

MHR and MIM support the climate change policies established by Tokyo Metropolitan Government for Tokyo where our offices and the properties owned by MHR are located, and we are working to reduce greenhouse gases based on the Environment Ordinance to Ensure Tokyo Citizens' Health and Safety.

Adaptation to Public Policy/Regulations



* Aggregate figures for offices obliged to reduce emissions under the Tokyo Government's Cap-and-Trade Program, which makes it mandatory for large-scale facilities to reduce their greenhouse gas emissions (this applies to all office properties except Holland Hills Mori Tower).

For some of the owned properties, the figure was calculated by multiplying the total by the proportion for which MHR holds ownership rights.

Strategy -Climate-Related Scenario Analysis-

Objectives of Scenario Analysis

The objectives are to grasp the future risks and opportunities for MHR and MIM presented by climate change-related extreme weather and heightened social demands for climate change countermeasures as well as to verify the effectiveness of current climate change countermeasures and, as needed, utilize them in formulating future strategies.

In accordance with the TCFD's recommendations, we have analyzed both the 2°C and 4°C scenarios, aiming to ensure resilience in varying weather conditions and social environments and achieve sustainable business growth.

Analysis Scope and Preconditions

[Region]

Limited to central Tokyo where MHR's investment properties are located

[Scope] Entire supply chain from fundraising and property acquisition to tenant management

[Period] Now to 2050 (short-term: now to 2025, medium-term: 2026-2030, long-term: 2031-2050)

Main Scenarios

[2°C scenario]
RCP2.6 (IPCC AR5)、IEA SDS (IEA WEO2019 and 2020)
[4°C scenario]

RCP8.5 (IPCC AR5), IEA STEPS (IEA WEO2019 and 2020)

*IPCC AR5: Fifth Assessment Report of the United Nations Intergovernmental Panel on Climate Change

IEA: International Energy Agency SDS: Sustainable Development Scenario STEPS: Stated Policy Scenario WEO: World Energy Outlook

Analysis Procedure

- 1.Discuss the climate-related risks and opportunities mapped out by the TCFD and identify factors likely to significantly impact the business of MHR and MIM
- 2.Map out and grasp the 2°C and 4°C scenarios based on adopted scenario forecasts for the risks and opportunities identified in 1
- 3.Calculate the financial impact of the forecasts in 2 on MHR and MIM (qualitative analysis where lack of information makes quantitative calculation difficult)
- 4. Consider measures based on the results of 3

Risk type	Driving Forces	Risks	Financial Impact and Period Maximizing		Opportunities and Countermeasures	Reference Information
	_		2°C Scenario 4°C Scenario			
Transition risks	• Increased pricing on GHG emissions	Increased carbon tax burden Taxation on owned properties for their GHG emissions due to carbon tax	Medium Long-term	_	Reduce GHG emissions Increase percentage of renewable energy Introduce energy-saving equipment and energy management system	P34-35 Promotion of Energy Saving
	 Mandates on and regulation of existing products and services 	Increased investment in repair work and facilities to respond to regulations Strengthening of standards for energy conservation (zero-energy building, ZEB) of buildings and introduction of regulations on total emissions	Small Medium- term	Small Medium- term	Reduce utility costs Renovation to meet building energy-saving standards (ZEB) Invest in facilities	P34-35 Promotion of Energy Saving
	 Substitution of existing products and services with low-carbon options Changing consumer behavior and preferences 	Reduced demand for properties that perform poorly in energy conservation Increased number of tenants who emphasize energy conservation due to increased environmental awareness	Small Long-term	Small Long-term	Increased demand for highly energy-saving properties Acquire Green Building Certifications Disclose environmental performance information	P26-27 Green Building Certification
	 Increased stakeholder concerns or negative feedback 	Increases in fund-raising costs Buildings that do not save much energy lose value as ESG investors multiply	Small Long-term	Small Long-term	Lower fundraising costs Increase ESG evaluation rating Conduct green financing	_
Physical risks	 Increased severity of extreme weather events such as typhoons and floods 	Increases in repair costs for damages to owned properties and degradation of existing assets Damage and destruction to owned properties due to typhoons or floods	Small Long-term	Small Long-term	Own highly resilient properties Take appropriate measures based on flood risk assessment	_
	Rising mean temperatures	Increases in utility costs Increases in utility costs	Small Long-term	Small Long-term	 Introduce energy-saving technology and increase the green ratio Work with tenants to save energy 	P34-35 Promotion of Energy Saving/Promotion of Greenery and Heat Island Measures

2°C Scenario World: Low-Carbon Society (as of 2050)

Analysis Results

The 2°C scenario presents significant transition risks particularly if Japan introduces a high carbon tax to reduce CO2 emissions and MHR's property management costs increase due to taxes on properties' CO₂ emissions and renovations to meet stricter energy-saving standards and other environmental regulations. Stricter regulations will also impact tenants' office selection, reducing demand for properties that save less energy than their peers. Furthermore, if we own a large number of such properties, the cost to raise funds from investors and lenders could also increase.

In preparation for a transition to the low-carbon society of the 2°C scenario and its accompanying risks, MHR has mainly acquired its portfolio of highly energy-saving properties and those with high-level green building certifications to maintain competitiveness, and actively updates facilities on a continuous basis, so we deem these risks to have a limited impact on business.

Weather Generally, stay the same Little change in typhoon frequency Little change in Japan's flood frequency Slight rise in utility fees due to temperature increase

Government Aggressive climate change policy Introduction of high carbon tax More government promotion of ZEBs, stricter energy-saving standards

Investors / lenders

Increased ESG investment / lending



- Lower fundraising costs for owners of highly energy-saving properties

MHR

Limited increase in energy-saving investment



- saving standards but limited Increase in carbon tax burden
- Steady demand for highly energy-saving properties

Clients (tenants)

Focus on energy saving in office selection

 More tenant demand for highly energy-saving properties

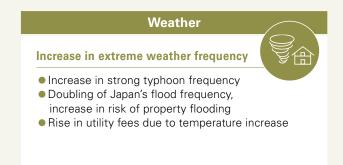


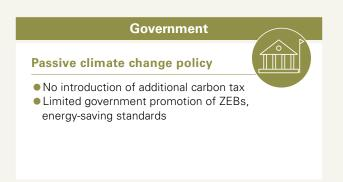
4°C Scenario World: Intensification of Natural Disasters (as of 2050)

Analysis Results

The 4°C scenario forecasts increased renovation costs due to intensifying extreme weather and increased utility costs due to higher average temperatures.

Because MHR invests in highly energy-saving, resilient properties located in areas with low flood risk, we deem these risks to have a limited impact on business.





Investors / lenders

Increase in importance of physical risk

- Little change in demand for corporate ESG reporting
- Lower fundraising costs for owners of highly resilient properties

MHR

Limited natural disaster countermeasures / energy-saving investment

- Some property repair costs, operating loss, etc. but limited
- Limited investment to meet energy-saving standards
- Steady demand for highly resilient properties

Clients (tenants)

Focus on disaster response in office selection

More tenant demand for highly resilient properties



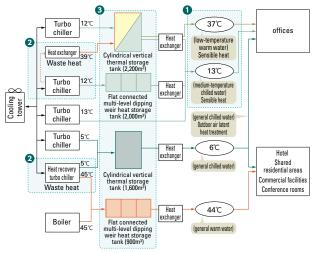
Promotion of Energy Saving

Introduction of Energy Saving Technologies

High-efficiency Air-conditioning System LOBAS

LOBAS (Low-carbon Building and Area Sustainability) is an air conditioning system that optimally combines multiple energy-conserving technologies, including the use of medium-temperature chilled water and low-temperature warm water, and heat collection using heat pumps (turbo chillers).

Based on an electrical system, it is expected to conserve energy by approximately 40% compared to conventional methods.



Air-conditioning system using medium-temperature chilled and low-temperature warm water

Air-conditioning method separating sensible heat and latent heat treatment using 13°C medium-temperature chilled water and 37°C low-temperature warm water.

2 Heat recovery heat source system

Use of waste heat from the turbo refrigerator cooling water, and adoption of heat recovery turbo chillers.

② Large-scale thermal storage tank system

Combination of a large-depth (approximately 30m) cylindrical vertical thermal storage tank and a flat connected multi-level dipping weir heat storage tank $(6,700\text{m}^3\,\text{in total})$

Building Energy Management System

Building Energy Management System (BEMS) is a system that enables energy-conserving operations by assessing energy usage conditions and indoor environments in buildings. Energy usage conditions are checked in real time through centralized management. Accumulating and analyzing data also enables the elimination of excess and wasteful use of energy.

At Toranomon Hills Mori Tower, MB has implemented Smart-BEMS (S-BEMS) which, in addition to existing functions, has functions for clarifying criteria for determining normal and abnormal measured values, further increasing the efficiency of data analysis.

Comparison of BEMS and S-BEMS

Mori Building's past BEMS Toranomon Hills S-BEMS Basic functions Extended functions Further extended functions Toward easier-touse BEMS By building overall, Energy-conserving by energy type, Setting of decision control performance by equipment item, criteria for each evaluation by application etc. evaluation item Energy-conserving Listing of decision simulation function results (OK/NG) Indoor comfort evaluation Daily, monthly, Equipment COP, annual, regular, pump WTF, and other reports air conditioner ATF evaluation* Abnormal data detection function Data communication status monitoring Discovery of latent faults checking Assessment of normal Clarification of and optimization of decision criteria energy consumption automatic control

* COP : Coefficient of Performance ATF : Air Transportation Factor

WTF: Water Transportation Factor

Switching Grid Lighting to LED

At buildings adopting grid ceiling lighting fixtures, MHR has a method for leaving the lighting fixtures and changing only the light sources to LED, for the purpose of improving energy conservation performance, prolonging equipment life, and conserving resources.

This removes the need for ancillary work (restoration work and removal of sprinkler heads, air outlets, emergency lighting, sensors etc.) when changing light sources, greatly simplifying construction and conserving resources.

MHR is also undertaking the switch to LEDs at Roppongi Hills Mori Tower, ARK Mori Building, and other buildings.



Building Management System to Measure Energy Efficiency

MHR has introduced a system that measures and manages energy efficiency by measuring and monitoring energy usage at all office properties it owns.

Green Lease

Tenant's energy consumption through the usage of air conditioning, lighting, etc. has a considerable impact on an office building's environmental performance.

Close collaboration with our tenants is a key factor in achieving optimal energy efficiency.

MHR holds an environmental countermeasure council once or twice a year depending on the office building.

The council generates a report on the efforts to improve sustainability and raises awareness for power saving methods.

As a reference for tenants to draw specific measures for conservation of energy, MHR has provided, at all office properties it owns, "WEB cloud services" as a tool to make tenants' energy usage visible.

(Properties with the service as a percentage of all owned properties: 98% based on acquisition price)

In addition to these efforts, MHR is further deepening relationships with tenants by introducing "green leases" which secure commitments from both parties.

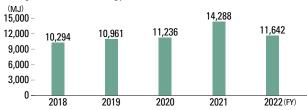
MHR is gradually expanding this approach since the introduction of the first green lease in ARK Hills South Tower.

Transition of Green Power Generation

As part of measures against global warming, solar power generation systems have been installed at Roppongi Hills and Toranomon Hills for effective use of unused and natural energy.

The power generated is used in lighting, etc. within the facilities. Note that the disclosed figures for FY 2022 are lower than the actual level due to a system failure that caused some data to be unable to be obtained.

Change in Renewable Energy-Based Power Generation



Promotion of Greenery and Heat Island Measures

As part of initiatives to adapt to climate change, MHR has promoted greenery.

MHR aims to increase the "green ratio" by proactively undertaking the landscaping of open spaces and rooftops.



Mohri Garden at Roppongi Hills



The roof top of Suntory Hall at ARK Hills

Green Ratio of Major Development Projects (2022)

Name	Completion	Green ratio (%)
ARK Hills	1986	42.1
Atago Green Hills	2001	53.0
Roppongi Hills	2003	30.8
Toranomon Hills Mori Tower	2014	31.0
(Reference) All of Minato-ku*		22.6


^{*} Source: Minato City Green Survey (10th Report), issued March 2022

Heat Island Measures

Spaces where trees have been planted have various elements that provide coolness, such as the water-retention effect of the ground supporting the trees, transpiration of the leaves and shading from direct sunlight.

It is said that these spaces help to relieve the heat island phenomenon.

Thermal images from aerial photographs clearly show this effect as MHR-owned properties such as Roppongi Hills, ARK Hills and Atago Green Hills have more "blue areas" that represent a lower surface temperature than their surroundings due to having many plants on site.



ARK Hills/ARK Hills Sengokuyama Mori Tower/Toranomon Hills/Atago Green Hills





Roppongi Hills

(Photo By Skymap Co., Ltd.)

Resource Recycling (Water and Waste)

Policy and Approach

Depletion of water and various resources and the environmental impact caused by waste is a problem that is growing in concert with the worldwide population increase and economic development. Moreover, pollution of soil, water quality and the air caused by chemical substances is becoming an increasing important social issue.

Ignoring these matters will jeopardize the welfare of people as well as social capital, and will lead to the loss of society's trust in the companies from which the causes originate.

Therefore, we believe that it is the company's responsibility to take initiative.

MHR and MIM promote the 3R activities (reduce, reuse and recycle) for water resources, waste, materials and such to reduce the burden on the environment.

We aim for the formation of recycling-oriented cities as well as observe environment-related laws and regulations, and thorough measures against pollution.

Effective Use of Water Resources

We are targeting a 10% reduction by FY 2030 in water consumption intensity for the total calculated floor area of MHR and MIM's offices and properties owned by MHR (with FY 2013 as the baseline year). The amount of water consumption decreased temporarily from FY 2020 to FY 2022 due to the decline in the number of workers and visitors as a result of the spread of COVID-19.

Objective and Performance of Reduction in Water Use Long-range reduction objective (FY 2030)

Performance (FY 2022) 24.7% reduction (intensity basis: vs FY 2013)

* According to "Aqueduct 3.0 Country Rankings" by World Resources Institute (WRI), the Tokyo area, where MHR's properties are located, has baseline water stress (BWS) of less than 40% and is not categorized as an area with high water stress.

Adoption of Water-Efficient Equipment

We are working to reduce our water consumption by introducing water-efficient equipment when carrying out upgrading work at office properties owned by MHR. Waterefficient toilets (6 L per flush) were also installed in the washrooms at Toranomon Hills Mori Tower at the time of construction.

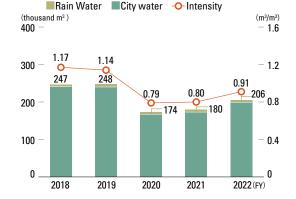
Use of Rainwater and Gray water

MHR has promoted effective use of water resources at properties it owns by storing and recycling rainwater collected from buildings throughout the area.

MHR also uses waste water (non-sewage and relatively low contamination) as gray water (non-drinkable for general use) such as flush water for toilets and other applications for effective use of water resources.

- The number of properties using rainwater and graywater: 6 properties
- Properties with use of rainwater and graywater as a percentage of all owned properties: 77% based on acquisition price

Trends of Water Intake Data and Intensity [Boundary] Offices of MHR and MIM and some properties owned by MHR



	FY2018	FY2019	FY2020	FY2021	FY2022
Rain Water (thousand m³)	5	7	6	6	6
City water (thousand m³)	241	240	167	173	199
O Intensity (m³/m²)	1.17	1.14	0.79	0.80	0.91
Cover rate (%)	87.4	87.6	87.8	88.0	88.1
Gray water (thousand m³)	58	58	28	29	37

^{*} Intensity is calculated by dividing the amount of water use by the calculated total floor area

Contents

Resource Recycling (Water and Waste)

Promotion of Recycling

3R in Managing Office Building

MHR's properties which are managed by MB aim to significantly increase the recycling rate of all properties managed by MB by promoting the recycle of paper waste at offices as well as the garbage recycling of retail facilities.



Performance (FY 2022) **50.0**%

We are targeting a recycling rate of at least 75% by FY 2030 at MHR and MIM's offices and properties owned by MHR.

けイクルハンドブック

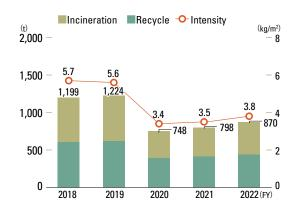
FOCUS

[Example] Improvement of separated collection method

In order to promote the recycling of paper waste, we are creating awareness among tenants by improving garbage separation and collection methods at offices and creating a "Recycle Hand-Book."



Transitions of Waste Emission, Intensity and Recycling Rate [Boundary] Offices of MHR and MIM and some properties owned by MHR



	FY2018	FY2019	FY2020	FY2021	FY2022
Incineration (t)	595	604	354	384	435
Recycle (t)	603	619	393	413	435
O Intensity (kg/m²)	5.7	5.6	3.4	3.5	3.8
Recycling rate (%)	50.3	50.6	52.6	51.8	50.0
Cover rate (%)	87.4	87.6	87.8	88.0	88.1

^{*} Intensity is calculated by dividing the amount of waste emission by the calculated total floor area.

Anti-Pollution Measures

MHR and MIM thoroughly observe environmental laws and regulations concerning environmental pollution and hazardous substances.

In MIM's "Management Guidelines," we list the usage and management status of harmful substances such as "chlorofluorocarbons, PCBs, asbestos, etc." as due diligence items at the time of acquisition of real estate, stipulating the accurate understanding of the existence of these substances and their status of management as well as making this an element to consider in deliberating acquisitions.

In addition, if hazardous substances are found in the properties owned by MHR, appropriate processing and procedures in accordance with laws and regulations shall be maintained and the substances shall be handled strictly so that they are not leaked or released.

Violations of Environmental Laws and Regulations

At MHR and MIM, there have been no cases in which punitive measures have been imposed due to a violation of environmental laws and regulations and no cases in which violations have been raised by conflict resolution mechanisms (as of August 30, 2021).

Increasing Greenery and Biodiversity

Policy and Approach

While human livelihood and corporate activity is supported by the various blessings of nature, today, the planet's green environment and biodiversity are rapidly slipping away.

Efforts to maintain greenery and biodiversity will allow us to sustain the blessings of nature for future generations. In terms of the Investment Corporation's business activities, this will be expressed as providing our tenants with comfortable office and residential spaces that are in tune with nature. This leads to enhanced competitiveness of our portfolio.

MHR and MIM will create surface microenvironments where humans live in harmony with nature and shall provide spaces that excel in biodiversity and are rich in vibrant greenery. We will also foster people's environmental communities through these spaces.

Promotion of Greenery

MHR aims to increase the "green ratio" by proactively undertaking the landscaping of open spaces and rooftops.



Mohri Garden at Roppongi Hills

Green Ratio of Major Development Projects (2022)

Name	Completion	Green ratio (%)
ARK Hills	1986	42.1
Atago Green Hills	2001	53.0
Roppongi Hills	2003	30.8
Toranomon Hills Mori Tower	2014	31.0
(Reference) All of Minato-ku*		22.6

^{*} Source: Minato City Green Survey (10th Report), issued March 2022

Biodiversity

Initiatives for protection of biodiversity are carried out in a systematic manner at all properties owned by MHR.

Toranomon Hills

Realized approximately 6,000 m² of lush green space on artificial ground by utilizing the Multi-Level Road System, a breakthrough system that allowed for the construction of an architectural structure above Ring Road No. 2.



Toranomon Hills

At Toranomon Hills, which acquired AAA (the highest rank) in the JHEP certification (*) for creating a stream and lush greenery in consideration of biodiversity, a diverse environment composed of flowers, plants and trees of native species, water area, etc. has been established and serves as an oasis in the city where seasonal flowers, plants and trees can be enjoyed and as a place for birds and insects to shelter.

* This program quantitatively evaluates and certifies and certifies initiatives contributing to the preservation and restoration of biodiversity. It is developed and operated by the Ecosystem Conservation Society-Japan.

Roppongi Hills

Diverse technologies and ideas are given life in the creation of distinctive greenery. To communicate the history of the land, trees and an Edo period garden were preserved in the development of Mohri Garden.



Rooftop garden(Roppongi Hills)

On the rooftop of Keyakizaka Complex, MB built a rice paddy where local residents can enjoy rice planting and harvesting, and make effective use of the paddy as the necessary weight for a 'Green Mass Damper' seismic control system.

Atago Green Hills

Inheriting the rich nature and history of the Seishoji Temple and Mt. Atago, Atago Green Hills was born with the aim of creating a network of greenery connecting Shiba Park and other surrounding green areas.



Atago Green Hills

By preserving sloped green areas as much as possible and raising saplings from the seeds of the trees we inherited there, we have sustained the region's vegetation. MB placed green paths along the slopes so people can enjoy nature while minimizing the impact on plants and animals.

ARK Hills

MB created a largescale rooftop green area at ARK Hills, the private sector's first large-scale redevelopment. MB planted over 40,000 trees in a green area exceeding 20% of the grounds,



Sakurazaka

including the rooftop of Suntory Hall.

The 150 Yoshino cherry trees planted along peripheral roads are now a famed spot for cherry blossom viewing. In 1997, MB planted flowers in year-round green areas, and today continue evolving these into place for feeling the charms of the seasons and interacting with greenery.



Social Initiatives



Social

Stakeholder Engagement

Stakeholder Engagement

MHR conducts its business activities by engaging with various stakeholders including its employees, tenant and local communities, property management (PM) companies, and unitholders. MHR aims for sustainable growth by proactively communicating with its stakeholders to understand and respond to their expectations and requests.

Stakeholders Relationship with MHR Main Initiatives Based on Expectations and Requests **Engagement Methods** Enhance Talent Development Personnel evaluation and feedback **Employee** Create a working environment Program (twice a year) in which a diverse workforce, Promote a comfortable work Conduct of various training which is the source of environment and improve Employee's satisfaction surveys corporate competitiveness. employee's work / life balance (once a year) flourishes Create a workplace culture that Grievance Reporting system (as needed) respects human rights and diversity Review owned properties Enhance BCP measures including and portfolio PML (as needed) building resilience and disaster Secure a competitive Tenants Large-scale disaster training at advantage by creating an responses and Local Roppongi Hills (twice a year) attractive environment for Provide properties that Communities Tenants' satisfaction surveys tenants and local communities consider the health, comfort (every other year) by providing safe, convenient, and convenience of tenants Hold events such as Hills Marche and comfortable spaces Interact and communicate with Hills Machi-Iku project local communities Roppongi Clean-Up (once a month) **PM Company** Collaborate on climate change Maintain a competitive measures including upgrading facilities Confirmation of sustainability systems advantage at MHR's properties and implementing green leases and policies in writing (once a year) through shared values on Adhere to compliance Feedback interviews (once a year) sustainability and collaboration and corporate ethics Conduct financial results briefings for institutional investors (twice a year) Carry out stable fund-raising Conduct investor relations Participate in institutional and private based on trust and increased Enhance ESG information investor conferences (once a year each) unitholder value in the medium disclosure Conduct individual investor relations to long term Obtain sustainability certifications meetings with institutional investors (91 times in fiscal 2022)

Policy and Approach

Problems concerning human rights and labor are critical global concerns, and in Japan the rectification of long working hours and the promotion of women and elderly people have become significant social issues as the labor force shrinks alongside a declining birthrate and an aging population.

We believe that employing diverse and excellent people and supporting the continued development of their abilities is not just a source of competitiveness for the company but also the duty of the company towards its employees.

MHR and MIM respect human rights and it is our policy to not discriminate against employees based on their beliefs, religion, age, gender, origin, mental and physical disabilities, etc.

We will work to establish a diversity-oriented working environment where our staff can be effective.

We will introduce multifaceted systems and measures so that each and every employee with diverse lifestyles and values can maximize their abilities and grow their career in a healthy and safe manner.

Promoting Respect for Human Rights and Diversity

Respect for Human Rights

We have set the following human rights policy at Mori Building Investment Management Co., Ltd., the Asset Management Company.

In addition, we make sure that all executives and employees are informed of the policy by regularly holding training covering each theme in compliance training, etc.

We have set a policy to respect human rights and not

discriminate against people based on their belief, religion, age, gender, place of birth or mental or physical disability.

Also, we believe that the creation of a work environment focusing on diversity and where diverse human resources can be active will lead to the improvement of business performance and contribution to social development and are pursuing formation of such environment.

Moreover, the policies and action principles regarding labor issues stipulated by MIM will also be prepared in languages other than Japanese, as necessary, and we plan to spread understanding of them in a thorough manner.

Human rights policy

We support the respect for human rights based on the "International Bill of Human Rights," "Declaration on Fundamental Principles and Rights at Work" of the International Labor Organization (ILO), and "Guiding Principles on Business and Human Rights" of the United Nations, and make efforts to put it into practice.

The policy applies to all executives and employees. In addition, we also request our business partners to support the policy and respect human rights.

1.Prohibition of discrimination

We forbid various forms of discrimination based on race, religion, gender, age, sexual orientation, physical disability, nationality, etc.

2.Prohibition of harassment

We do not allow any form of harassment that inflicts physical and mental pain to others, including sexual harassment, power harassment, maternity harassment, paternity harassment and care harassment.

3. Approval of freedom of association and collective bargaining rights

With regard to the freedom of association and collective bargaining rights, we comply with laws and regulations as well as support and respect such rights.

4. Prohibition of forced labor

We do not allow forced labor against the will of workers through violence, intimidation, etc.

5. Prohibition of child labor

We respect the rights of children and do not allow child labor.

6. Payment of wage exceeding the amount of minimum wage and compliance with the "equal pay for equal work" principle

We pay wages exceeding the minimum wage stipulated in laws and regulations as well as make wage payments that will lead to the improvement of living standard by also taking into consideration commodity price. In addition, a fee system complying with the "equal pay for equal work" principle will be applied.

7. Reduction of excessive working hours

We comply with laws and regulations including the labor-management agreement on overtime work (36 Agreement) and strive to cut overtime work and control excessive working hours.

8. Health and safety of workers

We comply with laws and regulations and cultivate a working environment where workers can work in good health and safety.

9. Respecting Regional Communities

In addition to respecting the rights of adult residents and children and protecting human rights in regional communities, we are working to make these communities more dynamic by promoting local recruitment and procuring goods and services from local companies.

Grievance Reporting and Response to Labor Issues

We have established a confidential reporting system that enables all employees (including part-time and contractors) to report when they are subjected to an act by a third party that violates the human rights policy, regulations and action principles including discrimination and harassment, or when they have various other complaints and dissatisfaction.

The submitting party shall report details to the General Manager of the Administration Department, the compliance officer, or the president. If the General Manager of the Administration Department or the compliance officer is notified of such details, they shall report these to the president, discuss the issue with related parties, and respond in a prompt manner. The individual who has caused the problem shall be subject to disciplinary action, including dismissal, demotion and pay cut, or transfer to another position, etc. depending on the content.

In addition, we have also established a "whistleblowing system" that enables employees to report directly to outside attorneys acts that may violate laws and regulations, internal rules, action principles, and other corporate ethics. The system is official and anonymous and provides legal protection under the Whistleblower Protection Act. In the event of whistleblowing, the Investigation Committee with members appointed by external lawyers will conduct necessary investigations and countermeasures in accordance with MIM's "Whistleblower Protection Regulations" by considering the confidentiality of the whistleblower and the privacy of the concerned parties. We prohibit retaliatory actions such as detrimental treatment and harassment due to whistleblowing and take appropriate measures to protect whistleblowers and to make "Whistleblower Protection Regulations" works properly. Appropriate measures will be taken so that the work environment will not deteriorate after whistleblowing.

Furthermore, in order to prevent occurrence of problems and to take proper measures in the case of such occurrence, training for managers and employees is conducted regularly.

Number of cases of response to labor issues, discrimination and harassment reported

FY2018	FY2019	FY2020	FY2021	FY2022
0	0	0	0	0

Related training programs

	FY2	021	FY2022		
		Total hours / employee			
Human rights / bullying / harassment training	1	1	1	1	

Promoting Women's Participation

We are aiming for a workplace environment where each employee can fully demonstrate their individuality and abilities and we are working on creating a pleasant working environment for women.

A child-care leave system and flexible working hours are provided and we promote active use of a short-time work system and paid holidays.

- Implementation of training on human rights, bullying, and harassment [Target: once every two years]
- Implementation of training on diversity for all employees (Target: once every two years)
- Realization of improvement in the ratio of female managers (No quantitative target: need to be confirmed)

	FY2021	FY2022
Diversity training (times)	1	1
Percentage of female managers (%)	16.7	14.3

Employment system for the elderly

In order to train young employees and improve corporate vitality by utilizing abundant knowledge and experience, we have introduced a system to reemploy employees who wish to continue working among those who reached the retirement age until the age of 65.

Reemployed workers are able to use the same leave system and flextime system as those of general employees.

LGBT

We aim to create a workplace environment where everyone deepens their understanding on LGBT and diverse personnel will be able to play an active role without facing discrimination. We hold training on LGBT regularly as part of our training programs for human rights and diversity. (FY 2023: once)

Labor-Management Relations / Collective Bargaining Agreement

In its Working Rules, etc., MIM acknowledges basic labor rights such as freedom of association and the right to collective bargaining, and we support and respect those rights.

Although note that at this time no labor union has been formed at MIM, labor-management relations remain positive, and we have never implemented large-scale dismissals, nor have we experienced any merger or acquisition activity and accompanying restructuring.

In addition, MIM has concluded Labor-Management Agreements (36 Agreements) on overtime work with employees, and strives to support employees' well-being and improve labor productivity by managing working hours appropriately.

Personnel Data • Percentage of full-time employees among all employees: 100%
(All of the following periods)

(
	FY2018	FY2019	FY2020	FY2021	FY2022	
Number of executives and employees	22	21	22	23	23	
Male	16	15	16	17	17	
Female	6	6	6	6	6	
Number of retired employees	6	4	1	0	4	
Ratio of retired employees (%)	27.3	19.0	4.5	0	17.4	
Ratio of female officers and employees (%)	27.3	28.6	27.3	26.1	26.1	
Number of female managers	0	0	1	1	1	
Ratio of female managers (%)	0	0	16.7	16.7	14.3	
Number of female executives	0	0	0	0	0	
Ratio of female executives (%)	0	0	0	0	0	
Percentage of employees with disabilities (%)	0	0	0	0	0	
Merger or acquisition	0	0	0	0	0	
Layoffs	0	0	0	0	0	

- * Number of executives and employees as of the beginning of the fiscal period.
- * The ratio of retired employees is the figure calculated by dividing the number of retired employees by the number of officers and employees.
- * The ratio of female officers and employees is the figure calculated by dividing the number of female officers and employees by the number of officers and employees.
- The ratio of female managers is the figure calculated by dividing the number of female managers by the total number of managers.
- * The percentage of employees with disabilities is the figure calculated by dividing the number of employees with disabilities by the total number of employees.

Talent Development Policy / Program

Policy and Approach

In order to realize MIM's company mission ("MIM is dedicated to the creation and development of major metropolitan cities and MIM will provide investment opportunities in high-quality urban assets to investors both in Japan and overseas as a leading professional in the real estate investment fund business."), MIM believes that it is essential to attract and retain a diverse and capable workforce and to continuously support their career growth and self-development.

To cultivate human resources with flexible thinking and high ethical standards together with a high degree of expertise, mainly in real estate and finance, MIM introduces essential knowledge and skills through on-the-job-training (OJT) and conventional training.

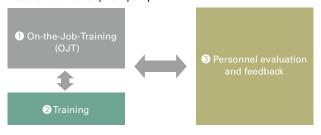
In addition, in order to improve staff effectiveness, to clarify company issues and to constantly improve management methods, MIM conducts a semi-annual staff assessment program - "Personnel Assessment and Feedback" as a core component of our talent development strategy.

Talent Development Program

To allow employees to step up and grow steadily and continuously improve their capabilities as an employee of the Asset Management Company of a J-REIT, MIM established a clear image of "a position to aim at each hierarchy" with "assumed image and eligibility requirement".

In addition, MIM constructed a series of programs to realize that growth.

Model of talent development policy



On-the-Job-Training (OJT)

The basic principle of OJT within MIM's human resource development strategy is to establish appropriate goals and work habits in the course of daily business operations, to communicate core job specific support, and to improve the overall knowledge and ability of each person.

Study and Training

MIM conducts training in accordance with the roles and abilities of employees to acquire the knowledge and skills necessary for further life-long, career growth.

MIM also has a subsidy system for qualification acquisition. (Refer to "Training programs and subsidy system")

Employee capacity development training time (fiscal 2022)

Average time per employee

Second Personnel Evaluation, Feedback and Variable Pay Compensation

MIM believes that feedback is an essential process to promote the fulfillment of each employee's talents and potential. MIM seeks to concretely convey the problems and remedial measures discovered during business activities through a process of regular communication with employees.

Personnel evaluation consists of "performance evaluation" which evaluates the degree of achievement for goals set semi-annually, and "capability evaluation" which is conducted from various perspectives that evaluate the compliance adherence and the efforts towards ESG Evaluation.

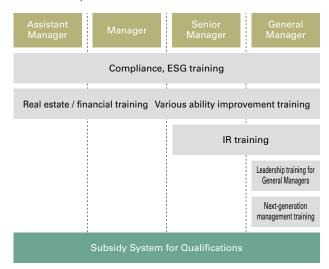
Managers providing the evaluation and the director in charge discuss the feedback thoroughly beforehand in order to deliver precise, objective and actionable guidance to employees.

By clarifying the improvement points on an individual basis, MIM intends to improve employees' ability.

Employees are promoted based on personnel evaluation. Variable pay compensation is rewarded annually based on satisfying clearly defined criteria.

Training programs and subsidy system

MIM also has a subsidy system for various training and qualification based on experience and linked to personnel evaluation aspects.



Main Training

Category	Contents
Compliance, ESG training	The training is conducted to improve knowledge and ability of various themes that are fundamental to society, such as compliance, environment, human rights, diversity, etc. to handle the business as a member of society.
Real estate / financial training	A lecturer explains the latest real estate and financial market trends along with future prospects, etc. by utilizing various data and facilitating a question-and-answer session and group discussion.
Various ability improvement training	This training utilizes external organizations based on experience to improve various abilities (logical thinking ability, explanation capability, etc.) linked to personnel evaluation items.
Investor Relations (IR) training	IR is recognized as an important task for a listed investment corporation. Therefore, MIM provides a lecture to selected members of senior management on presentation skills and the model answers for anticipated questions. To prepare for IR activities, MIM conducts drills to master necessary skills through a simulated IR meeting.
Leadership training for General Managers	The leader's ability to oversee each department creates an extremely large influence on the performance of the entire company, therefore, MIM conducts the training session for General Managers about "Managerial knowledge as a leader", "Labor management", "Plan formulation, task setting and execution" and "Guidance training of subordinates". These training includes the use of external institutions to deepen knowledge and understanding and make use of it in business execution.
Next- generation management training	With the CEO acting as a lecturer and a facilitator, the General Managers brainstorm the prospects for various management tasks and economic and financial scenarios.

Employee talent development training time

	FY2022				
	Number of times (days)				
Compliance training	4	4	21.2		
ESG training	2	2	20.5		
Real estate training	4	4	20		
Financial training	1	1	20		
Investor Relations (IR) training	2	4	5		
Leadership training for General Managers	2	2	1		
Next-generation management training	5	7.6	4.4		
Average number of days per employee (days)			13.0		
Average time per employee (hours)			14.3		

Subsidy System for Qualifications

In order to improve employees' skills as professionals in the real estate fund business, MIM subsidizes the expense for acquiring licenses and qualifications by public and private organizations necessary for work.

The target is all employees (including part-time and contractors).

Number of employees receiving subsidy

FY2018	FY2019	FY2020	FY2021	FY2022
14	13	14	14	14

Breakdown of qualifications held by employees as of the end of March 2023 is as follows:

Qualifications held by employees (as of the end of March 2023)

ARES Certified Master	8
Real Estate Appraiser	3
Real Estate Transaction Agent	8
Certified Building Administrator	2
Certified Public Accountant	4
Chartered Member of Securities Analysts Association of Japan	1

Benefits and work/life balance

We focus on employee benefits and work-life balance, and make the following efforts for all employees (including part-time and contractors).

Survey of employee satisfaction

MIM conducts an employee satisfaction survey once a year for all MIM's employees to realize a more comfortable workplace environment by understanding the employees' awareness of work and the current situation of the working place. Also, since FY 2020, the surveys have been conducted by third-party research organizations.

MIM anonymously collects responses to questions such as "Sympathy for management philosophy", "Meaning and challenge of work", "Human relationships and atmosphere at the working place" etc. MIM provides feedback on the results to all employees and strives to enhance degree of satisfaction by implementing new policies.

Overall satisfaction score (5-point scale) [Target: 3.5 points or more every year]

FY2019	FY2020	FY2021	FY2022	FY2023
3.5	4.0	4.2	4.1	4.1

- * Since FY 2020, the surveys have been conducted by third-party research organizations.
- * In FY 2019, the survey was conducted in-house and response averaged on a 5-point scale.

Employee Stock Ownership Plan (ESOP)

MHR established the "Employee Stock Ownership Plan (ESOP)" by aligning the interests of MHR's investors and MIM's employees aiming to improve unitholders' value over the medium to long term, and to improve welfare benefits for MIM's employees.

Promotion of paid holiday acquisition and overtime work reduction

We promote the acquisition of paid holidays and the reduction of overtime in order to improve employee's work/life balance and be cognizant of employee's health.

We constantly take into consideration the pervasive social dynamics while at the same time making thorough efforts to improve work efficiency.

- Paid holiday acquisition rate (Target: 85% or more every year)
- Overtime working hours (Target: less than 15 hours per month)

Promotion of paid holiday acquisition and overtime work reduction

	FY2018	FY2019	FY2020	FY2021	FY2022
Paid holiday acquisition rate (%)	100	90.1	89.1	86.2	99.7
Monthly overtime hours worked / employee(hours)	8.3	7.8	10.7	11.6	10.7

Child-care Leave System

MIM is promoting compatibility between employees' child-care and work by providing leave systems etc. for employees' childcare.

- Child-care leave systems
- Child-care leave allowance
- Spouse maternity leave system

The number of employees who took childcare leave

		FY2018	FY2019	FY2020	FY2021	FY202
The number of employees	Male	0	0	0	1	1
who took childcare leave	Female	2	1	0	1	1

Percentage of employees returned to work during above period (%) 100

Other Leave / Shorter Hours Programs

Category	Contents
Special Leave System	In addition to annual paid holidays, MIM offers a special leave system (Season vacation system). MIM offers an Expired Annual Paid Holidays Reserve System.
Child-care Short-time Work System	Employees living with and raising children until the end of the third year of elementary school can shorten their daily working hours.
Care Leave System	Employees are able to take care leave for family members in need of nursing care.
Flexible time system	We have established a system that allows each employee to flexibly set the time of start and end of work within a certain range according to their convenience and particular lifestyle needs.

Safety and Health Management

Safety and health management regulations are set up and a plurality of qualified persons such as hygiene promoters and fire and disaster prevention managers are placed in the company to establish a system for employee safety and health management with regular inspections at normal times and ensuring safety when there are emergencies.

Health Checks

We conduct health checks once a year which cover more than the number of items legally required.

In addition, the MB Group has a system that allows employees to consult with resident health care professionals on diagnosis results and mental health, etc. at all times.

 Percentage having health checks (Target: 100% every year)

Percentage having health checks

	FY2018	FY2019	FY2020	FY2021	FY2022
Percentage having health checks (%)	100	100	100	100	100

Initiatives with Tenants and Local Communities

Policy and Approach

Currently, more than half of the world population lives in cities. Therefore, the importance of cities is increasing more than ever.

In order to build a sustainable city, we believe that it is necessary to prepare an environment that is safe, resilient and rich in many aspects.

We consider the protection of human life and assets from the impact of climate change, environmental pollution and large earthquakes as a social issue. In addition, we believe that the protection of socially vulnerable people in local areas, respect for their rights and efforts on regional revitalization are also an issue in urban redevelopment and operation.

Safe and durable office buildings and residences with rich environments and a local community are attractive to tenants, and establishing these kinds of environments will provide competitive advantages to our business activities.

MHR and MIM aim to provide safe, convenient and comfortable spaces to our tenants.

We will enhance hard aspects such as earthquake resistance performance and emergency power supply as well as soft aspects such as administrative structure for disasters and especially focus on BCP (Business Continuity Plan).

Also, we intend to enhance our relationship with local communities while cooperating with them.

In addition to respecting the rights of adult residents and children and protecting human rights in regional communities, we are working to make these communities more dynamic by promoting local recruitment and procuring goods and services from local companies.

For our human rights policy, please see "Promotion of Respect for Human Rights and Diversity" on p. 40.

BCP Measures

We promote the enhancement of BCP measures from various viewpoints so that tenants can use office and residential spaces safely and comfortably even when there are disasters.

Seismic Damping and Seismic Isolation

Most of the properties owned by MHR have the highest level of seismic performance such as with wall dampers and vibration dampers in the buildings, and MHR has maintained a low portfolio PML.

 Portfolio PML (No quantitative target: item to be verified)

Portfolio PML 0.90% (as of the end of July 2023

* PML (Probable Maximum Loss) refers to the probable maximum loss ratio expected to result from an earthquake. A smaller figure indicates superiority in earthquake-resistance.

Earthquake Countermeasures to Match The Characteristic of The Building

MB, which developed the properties owned by MHR, has various quakeresistant engineering standards and various structural methods are selected according to development advantages and space usage.

Toranomon Hills Mori Tower

Toranomon Hills Mori Tower employs three types of vibration control devices, brake dampers, and unbounded braces.

These achieve advanced antiseismic performance allowing continuity of business without major damage, even of a major earthquake on par with the Great Hanshin-Awaji Earthquake or The Great East Japan Earthquake.

By adopting such vibration control devices, Toranomon Hills Mori Tower holds JSCA (Japan Structural Consultants Association) "Special Glade" seismic resistance performance.





These exert an effect in controlling vibration from strong wind or even major earthquakes, by absorbing the energy of vibration through fluid resistance.

Brake dampers* (620 units installed)



The frictional force of the braking material converts the vibration energy into frictional heat, lessening damage to the building.

* Has properties similar to those of steel dampers

Unbonded braces (steel dampers) (82 installed in the building)



These braces use a soft steel that has the ability to stretch, and is effective in absorbing energy when an earthquake occurs.

Initiatives with Tenants and Local Communities

Emergency Electric Power System and Disaster Supplies

Among MHR's properties, Roppongi Hills Mori Tower is equipped with a private power generation system with its own energy plant, and most of the other properties also have high-performance emergency power supply functions.

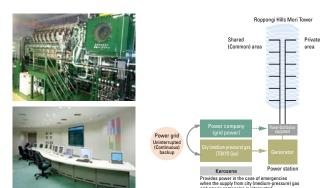
MB, which manages and maintains MHR's properties, handles various stockpiles necessary for times of disaster such as stockpiling food for approximately 270,000 meals, blankets, medicine and portable toilets for each facility, all of which is the largest scale in the private sector. These are prepared for each facility.

Stable Supply of Power from An Independent Power Station: Roppongi Hills

Roppongi Hills uses its own energy plant (specially designated power supply business facility) to supply electrical power to the area.

Because this plant uses city gas (medium pressure gas) as the fuel, it is not affected by power restrictions on the use of electricity and is able to provide an extremely stable supply of electricity power.

The use of a power supply with triple redundant safety allows us to construct a power supply system with high reliability exceeding that of ordinary S-class building.



FOCUS

Emergency Management Systems

MB, which manages and maintains MHR's properties, will shift into a disaster response organization structure when an earthquake hits.

MB will quickly launch recovery operations and strive to support the day-to-day activities and business continuity of tenants.

In addition, MB has established several housing units for its staff to enable them to serve as disaster-response persons within the business area of a $2.5\,\mathrm{km}$ radius from Roppongi Hills.

About 100 residents are positioned as disaster-response persons and undergo preparation for potential disasters on a regular basis and periodically conduct special training.

Also, general disaster-readiness training is conducted twice a year throughout the company and disaster-response persons are required to participate in personnel training six times a year on a permanent basis.

• General disaster-readiness training (Target: twice a year)

General disaster-readiness training

2	2		
10 km radius 10 km radius Espansius Espansius UMBAC UMBAC UMBAC UMBAC	Disaster readiness high wach (on sinker 25 days year) Disaster readiness high wach (on sinker 25 days year) Proposing Hills 2.5 km radius Disaster readiness high wach (on sinker 25 days year)	Table BHIX Sorrida	IPIII stagas

System of disaster-response person in case of emergency



Mori Building's General Disaster-readiness Training

Response to barrier removal

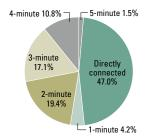
We conduct risk assessment every year for all real estate properties we own. In such risk assessment, we assess the performance of our responses to the removal of barriers and make necessary efforts.

Access to public transportation

In the due diligence conducted when carrying out real estate investment, we focus on accessibility to public transportation and have stipulated that in the acquisition criteria, real estate properties shall be within walking distance from major stations.

Distance from major stations of owned real estate properties: walk

* Based on the acquisition price (as of June 2023)



Tenant Satisfaction Surveys

MHR conducts tenant satisfaction surveys once every two years in office buildings and as appropriate in residential properties.

The survey content starts with general matters such as location and image to matters related to facilities and other hard aspects as well as soft aspects such as management systems.

The thoughts of the tenants are used as a reference in our property management.

Tenant satisfaction surveys
 (Target: office once every two years)

Tenant satisfaction surveys

Office	Residence	
FY2021	FY2020	

Initiatives with Tenants and Local Communities

Childcare Support Facilities

Childcare support facilities increase tenant office worker convenience and employee satisfaction as well as add value and building activity. MHR's Roppongi Hills and ARK Hills have childcare support facilities with abundant greenery and an international character, contributing to the promotion of work-life balance of tenant staff.

Local Communities

We aim to foster a rich environment for the local community through various communication activities.

As community investments in MHR's properties such as Roppongi Hills and ARK Hills, events and activities are held like the Hills Marche and Hills Machi-Iku Project in which local people can participate.

Hills Marche

ARK Hills has been holding the Hills Marche every Saturday since autumn 2009 based on the idea of "enriching city living by considering the important element of food," attracting about 3,000 people each time.

Living in the city introduces a new life style of urban life where you encounter high-quality cooking ingredients gathered from various place of production and, as a result, people living in the city have a connection with people living in places of production. It is this kind of new lifestyle that the event offers a sample of.





In the bustling atmosphere, many agricultural products are distributed from farm producer to consumer and a rich communication is nurtured through the joy of interaction between nearby residents and the producers.

Hills Machi-Iku Project

Hills Machi-Iku Project is a project that provides experiential learning opportunities in which children can think about comfortable urban life with the three themes of environment, safety and culture, which are the priorities of MB in city planning. It began in 2007 as a venue for learning at each Hills complex, and now has over 1,000 participants every year.

In the Environmental Tour that is held as a part of the project, visitors observe Roppongi Hills's water-treatment facility while learning about the importance of water resources in urban life through the Water Secret Exploration Tour and learning about the urban environment as they enjoy nature by visiting ARK's rooftop garden, which is not usually open to the public, through the Hills Green Exploration Tour.

In addition to participating through public openings, we also contribute to the education of children in local communities by using this project to provide them with









learning opportunities as part of extracurricular studies of nearby elementary schools.

Children's Rights

We agree with and support the "Children's Rights and Business Principles" of UNICEF.

With regard to "7. Respect and support children's rights in relation to the environment and to land acquisition and use," we realized "improvement of safety in local areas," "participation of local residents in redevelopment projects as right holders," and "environmentally friendly development with future potential including the reduction of greenhouse gas" at various properties including Roppongi Hills owned by MHR.

Actual Results of Urban Redevelopment Projects

Urban Site Investment Criteria

MHR and MIM aim to realize the update and reasonable use of urban functions through urban redevelopment and contribute to public welfare.

MHR and MIM are proactively conducting investment in high-quality urban assets, taking into consideration the environment and safety, which thereby leads to urban regeneration and regional revitalization.

The representative properties owned by MHR are introduced as follows.

Roppongi Hills: Facility Plan and Concept

Facility Plan

Roppongi Hills is a multipurpose city combining "living, working, playing, resting, studying and creating" in an area of approximately 11.6 hectares, based on the concept of a "Tokyo cultural center."

It contains offices, residences, retail facilities, cultural facilities, a hotel, a cinema complex, a broadcasting center and more.

Fusing art and intelligence, Roppongi Hills is known as the "Artelligent City."

It attracts people from around the world, and the exchanges between different cultures generate new culture and information.

* Roppongi Hills is the biggest private-sector urban redevelopment project in Japan. After the Roppongi 6-chome district was designated a "redevelopment inducement area" by the Tokyo Metropolitan Government in 1986, it took the involvement of approximately 400 landowners and 17 years to complete.

Concept

Status before development

Roppongi Hills is located on the south side of Roppongi 6-Chome Crossing where Roppongi-dori Street and Ring Road No. 3 become merge, and the planned development site is an area with approximately 11 hectares (excluding Roppongi Hills Gate Tower) surrounded by Roppongi-dori Street, Ring Road No. 3 and TV Asahi-dori Street.

The site of TV Asahi extends from the center of the

planned development site, and the height difference between the site and the residential district where lowrise residences centering on wooden houses on the south side concentrate and stand in line was once more than 15 meters.

The residential district was formerly an area with a narrow one-way road where vehicles and people could barely pass each other and also had issues related to disaster prevention as fire trucks could not enter the area.

In addition, although Roppongi 6-Chome Crossing is a place where inter-regional trunk roads become merge, only the tunnel on the south side had been developed and it was not connected on flat ground.





Before redevelopment

After redevelopment

Infrastructure maintenance of Roppongi Hills

In this redevelopment project, we intended to improve the wide-area transportation network by developing a side road connecting Ring Road No. 3 (Azabu-Juban side) and Roppongi-dori Street on flat ground, which was not realized previously.

In addition, we established a pedestrian deck similar to a plaza (66 Plaza) at the upper part of the side road, extended the existing underground crosswalk and developed the current intersection.

66 Plaza is connected to a passageway extending to Roppongi Station on the Hibiya Line via an escalator at the adjacent Metro Hat and improves the convenience of the users of the station as well as separates pedestrians and vehicles at Roppongi 6-Chome Crossing and has also secured the continuity of the townscape from Roppongi to Nishi-Azabu.

66 Plaza has a three-layer structure in which the level below it is used as an entrance and exit of the side road

and the vehicle road within the site and the level further below it as Azabu Tunnel.

The method behind this structure is unique, adopted in urban redevelopment projects and said to be realized for the first time by planning road construction and construction work on both sides of the road in an integrated manner and executing construction at the same time.

Keyakizaka-dori Street, the main street in the area, runs across the area in an east-west direction and connects TV Asahi-dori Street and Ring Road No. 3.

It was developed as a street space where Zelkova trees line the street and it has a substantial width of 24 meters including the portion with a setback of wall surface at the site on both sides of the street.

We created a pedestrian space offering comfort and designed it based on the image of the streetscape by integrally developing roads and structures along the road.

In addition, we developed an exclusive lane for automobiles within the site (Mori Tower 1F/Center Loop), established entrances and exits for parking lots, a carriage porch, a taxi bay and a bus stop on the exclusive lane for automobiles and reduced the impact on surrounding roads as well as sought to secure safety by separating pedestrians and vehicles.



Roppongi 6-Chome Crossing near Ring Road No.3





Loop Roadway

Ring Road No.3 near Mohri Garden

49

Actual Results of Urban Redevelopment Projects

Roppongi Hills: Special Initiatives

Greenerv

We are creating a garden-like environment for the entire city by allocating the space at ground level that we created by making high-rise buildings to city streets, promenades, green areas, and parks, and also by adding green areas to the rooftops of buildings.

Disaster Prevention Facilities

1. Urban infrastructure maintenance

Before the development, the road within the area was narrow and steep, in addition to being a bottleneck for emergency vehicles.

We sought to improve convenience by establishing new roads such as Roppongi Keyakizaka-dori Street with a width of 16 meters and length of approximately 390 meters and Roppongi Sakurazaka as well as connecting Ring Road No. 3 and Roppongi-dori Street on flat ground.

2. Specified electricity business facilities

Electricity for maintaining urban functions is an essential element and is indispensable to maintain the functions of the city and conduct restoration activities in the event of disasters.

At Roppongi Hills, we are enhancing the reliability of supply by establishing an energy plant that supplies electricity and a heat source within the area.

Power generation facilities constantly generate power by using urban gas, but this system also enables power generation using stocked kerosene in addition to back up of electricity companies.

3. Maintenance of water supply equipment

We installed water supply equipment for firefighting with an area of 100 m³ at a total of 8 locations near the area along the newly established ward road to provide support in the event of disasters within the area or in surrounding areas.

In addition, we developed the Mohri pond that existed even before the development and also secured a route that enables fire pump cars to approach the pond.

4. Maintenance of Emergency wells

We are drilling an emergency well at a location near Mohri Garden and a location facing Roppongi Sakurazaka that can maintain minimum life functions if water supply is suspended in the event of a disaster.

5. Maintenance of emergency toilets

We are developing manholes, etc. to enable the establishment of two portable toilets at Sakurazaka Park (park provided by Minato Ward) for use by people who evacuate to the area in the event of a disaster.

The drainage pipe from the manhole has an earthquakeresistant structure including the connecting part of the sewer pipes and the main sewer pipe.

6. Preparation of stockpile warehouses

We are developing a warehouse space with an area of approximately 380 m² on the first basement floor of Roppongi Hills Mori Tower and a stockpile warehouse with an area of approximately 200 m² on the south side of Roppongi Sakurazaka.



Operation System (Emergency Wells)



Drain (Emergency Wells)



Operation Drill (Emergency Wells)

7. Disaster prevention monitoring system for the area

For large buildings alone, 11 buildings centering on 3 super high-rise buildings stand in line at Roppongi Hills, and the basement floors and lower floors of the buildings are connected in each block, forming a single town.

Furthermore, they are connected to Roppongi Station on the Tokyo Metro Hibiya Line and to the adjacent Roppongi Hills North Tower via an underground passage, and have connections with facilities in the surrounding area.

We established a disaster prevention monitoring system for the area to make it possible to share information and ensure safety in the event of a town-wide disaster.

Community

In recent times there have been concerns that interaction and connections between people in the heart of Tokyo have been getting weaker, and the approaches of area management and town management have been gaining more attention. Like other concerned entities, Roppongi Hills has been emphasizing activities for "the whole city."

We inaugurated the Roppongi Hills Self-governing Association to promote horizontal cooperation among the various people who come to the complex, cooperate with the town councils in the vicinity, and further promote urban development as the core of community activities. The selfgoverning association has inherited the infrastructure of the Roppongi 6-chome Area Redevelopment Association, which had led the urban redevelopment project for 17 years, and was launched to newly welcome the residents living in this complex and the shops and businesses, etc. located here.

Objectives of the self-governing association are to strengthen security for the entire complex, including disaster prevention and crime prevention measures, and to form an open-minded community that is only possible in a multipurpose city like Roppongi Hills, where people of different nationalities, occupations, and ages can actively participate in community activities.

Actual Results of Urban Redevelopment Projects

FOCUS

Roppongi Hills: Main activities

1. Roppongi Hills Earthquake drills

Comprehensive disaster prevention drills are held for the purpose of reducing the scale of damage as much as possible in the event of a disaster.

The emergency wells, emergency supplies and building structure within Roppongi Hills can be checked, and handson training such as first-aid treatment will be conducted.

2. Roppongi Hills Spring Festival / Summer Festival

Festivals are held in spring and summer by Roppongi Hills Self-governing Association.

The Spring Festival is held when cherry blossoms start blooming.

The cherry blossoms at Mohri Garden and the row of young trees along Sakurazaka are illuminated and commercial facilities within Roppongi Hills and TV Asahi will set up stalls at Mohri Garden.

The Summer Festival is an event held at the same time as the Azabu-Juban Festival.

A raised platform is set at Roppongi Hills Arena, and commercial facilities within Roppongi Hills and TV Asahi will set up stalls.

These festivals continue as community events that the residents' association "creates, participates in, and enjoys."

3. Roppongi Clean-Up

Roppongi Clean-Up is an activity continuously held mainly by the Environmental Beautification Working Committee of the self-governing association on the third Saturday of every month.

About 100 people participate each time in this volunteer cleanup work, which started with the will to "clean the city of Roppongi," and they engage in the event with enthusiasm and enjoy making the city of Roppongi clean.

Participants from various facilities at Roppongi Hills including the residential tenants as well as the staff of facilities and retail stores within Roppongi Hills, office workers, cleaning staff and students at Hollywood University of Beauty & Fashion proactively participate in the event, and this network is spreading to places outside Roppongi Hills such as neighboring high schools and the Rotary Club.







Emergency Drills

Roppongi Hills Summer Festival

Roppongi Clean-Up

Public Art

"Roppongi Hills Public Art & Design Project" was launched to supply a key element in realizing the grand vision of Roppongi Hills as a cultural center in Tokyo.

For this large-scale project with the ambitious theme of creating a new and much-needed cultural center in the heart of the city, over twenty world-class artists and designers were specially commissioned to create works to be placed at sites around the community.

Transcending the boundary between art and design, the exquisite yet functional works are shaping the creative landscape of this cultural center.

Selection and Management Policies of the PM Company

Policy and Approach

In the real estate leasing business, the PM company is a stakeholder as well as the most important supplier to MIM, and MIM believes it is essential to share sustainability values with the PM company to promote sustainable business practices.

For the purpose of operating and managing the assets we own, MHR has selected a PM company that agrees with our sustainability-related policies and also possesses the systems and expertise required to implement them in practice.

In order to share our values with the PM company, MIM reviews the systems, policies and other activities related to sustainability twice a year by written notice.

In addition, MIM evaluates the PM company with an external evaluation agency once a year to share and raise awareness through feedback interviews and compliance exchange meetings with the PM company.

In addition to these efforts, with respect to the environmental performance of assets under management, various measure such as additional environmental countermeasure construction work are examined and monitored based on reports from the PM company.

External relative environmental performance evaluation is also carried out through the GRESB real estate evaluation and other review processes.

MIM outsources global warming countermeasures for office properties to the PM company for a fee, and makes full use of the environment-related know-how cultivated by the PM company.

MIM works with the PM company to maintain and improve the environmental performance of MHR's properties.

Selection and Management Policies of the PM Company

In order to achieve its operating management objectives, MHR shall entrust the task of operating management to PM companies based on the criteria listed below, and shall endeavor to build a close relationship and cooperative system with the PM companies.

Entrusting PM to PM companies

MHR shall entrust the implementation of various measures regarding the real estate related to the operating assets, as well as the making of proposals with respect thereto, to PM companies as necessary. When a master lessee arrangement is utilized for the tenant lease of real estate relating to the operating assets, the PM company may be designated as the master lessee.

Selection criteria for PM companies

MHR shall select PM companies that understand the Investment Corporation's investment policies and operating management policies for the assets relating to the operating assets, and can conduct operations based on a shared understanding with MHR, with the following criteria in mind:

- operational history
- financial condition
- organizational system
- knowledge and experience regarding the geographic area and market of the relevant real estate
- depth of knowledge of the relevant real estate and relationships with tenants
- ability to attract new tenants
- reporting capabilities with respect to the relevant real estate
- level of fees and compensation
- policies and systems, as well as ability to make proposals and provide execution, regarding sustainability

In addition to the above, when one of the following criteria is satisfied, Mori Building Co., Ltd. may be selected as the PM company.

- •It is determined that Mori Building Co., Ltd. has the best understanding of the operational management details of the property, such as having planned or developed the property or having conducted property management at the real estate property.
- Economies of scale and efficient operational management can be expected based on the fact that Mori Building Co., Ltd. already conducts property management for multiple properties within the same geographical area as the real estate property.
- It is determined that appointing Mori Building Co., Ltd. would be effective and appropriate based on its strong information network and sales staff to attract new tenants or its management capabilities regarding the relevant real estate property.

Supervision of PM companies

MHR shall, in principle, receive reports from the PM company once a month regarding the items listed below to gain an understanding of the operating management status of the real estate related to the operating assets, analyze variances in results from the asset management funding plan, and based on the foregoing, take appropriate measures with regard to the PM company.

- status of rent collection from tenants
- status of expenses
- status of tenants moving in and out
- status of facility management (maintenance of facilities and equipment, status of maintenance and repair construction and execution plans for the following month)
- status of complaints and requests from tenants, and responses thereto
- rent market trends for the geographical area surrounding the real estate relating to the operating asset

Selection and Management Policies of the PM Company

Evaluation of PM companies

The term for entrusting property management operations shall, in principle, be the same as the term of the trust agreement (in the case of holding the real estate through trust beneficiary rights) or the master lease agreement (in the case of a master lease arrangement). However, the property management agreement shall allow for early termination at MHR's discretion, and MHR shall evaluate the operations of the PM company at least once a year in accordance with the points listed below. As a result of such evaluation, if it is determined that the PM company does not satisfy the selection criteria, MHR shall terminate the PM agreement and appoint a different PM company. As necessary, as a result of the evaluation, MHR shall endeavor to raise the standards of the PM company's administrative capabilities through appropriate instruction. Also, the terms and conditions of the property management agreement shall be reviewed as necessary in order to seek rationalization of fees and costs.

- status of leasing management
- status of building operation and management
- status of construction management
- status of accounting and finance support operations
- status of reporting
- status of sustainability management
- status of other operations

Policy on real estate portfolio management for employees and contractors

With regard to the management of the real estate portfolio, we pay consideration to our employees as well as assess ESG initiatives in the selection of contractors.

As for social aspects, we check efforts on "health and safety" and "fair wage" of employees in particular.

Contents

Initiatives with Investors

Policy and Approach

Instead of pursuing short-term performance shortsightedly, we aim to improve unitholders' value over the medium to long term by formulating strategies and policies while assessing changes in society and the economic environment in order to communicate sufficiently with unitholders and to share a common direction for the road ahead.

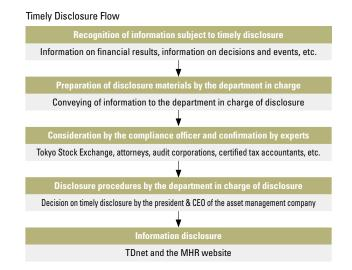
It is the policy of MHR and MIM to make fair and accurate disclosure of information in a timely manner that contributes to investment decisions.

We communicate policies and management conditions to unitholders to establish a long-term relationship based on trust while actively seeking bi-directional communication by incorporating the opinions of unitholders into our business activities.

IR Policy

Disclosure Policy

- (1) In managing assets, MHR shall always make timely, accurate and fair disclosure from the standpoint of investors.
- (2) In order to be able to provide timely, accurate and fair disclosure pursuant to Clause 1, MHR shall establish and maintain a system for collecting information that needs to be disclosed.
- (3) With respect to the information collected pursuant to Clause 2, as necessary MHR shall consult outside experts and make timely decisions regarding the need for disclosure, as well as contents and timing.
- (4) All information that is required to be disclosed pursuant to the Act on Investment Trusts and Investment Corporations, the Financial Instruments and Exchange Act or other applicable laws and regulations or by Tokyo Stock Exchange, Inc. and The Investment Trusts Association, Japan, etc. shall be disclosed in the required format.
- (5) All information that is important for investment decisions by investors shall be made on a voluntary and proactive basis.
- (6) If entering into forward commitments in connection with the acquisition of a property, MHR shall make appropriate disclosure in accordance with applicable laws and regulations, etc.



IR Activities

The following is MHR's IR schedule.

- End of fiscal periods: January and July
- Announcement of financial results (financial reports):
 March and September
- Briefing session on financial results: March and September
- Delivery of asset management reports: April and October

Financial reports, Presentation materials, Semiannual reports, etc. are uploaded on the MHR website as appropriate.

For detailed IR activities, please see "Investor Relations – IR Library – Report on the Management Structure and System of the Issuer of Real Estate Investment Trust Units and Related Parties – 2. Management Structure and System of the Investment Corporation and the Asset Manager – (3) Policies on Transactions Involving Conflicts of Interest."

Contents

Initiatives with Investors

Improvement of IR Tools

Semiannual Reports

The semiannual reports is sent to investors each period and presents the accounts and status of assets under management in the "legal pages" as well as the "optional pages" which provide easy-to-understand summaries.

Presentation Materials

The presentation material summarizes accounts and the status of assets under management and are used for meetings with analysts and institutional investors after the announcement of financial results.

Press Releases

In addition to the timely disclosure required as a listed investment corporation, we disclose information that is deemed useful to investors.

Home Page

We post diversified information including the outline and policy of MHR, status of assets under management and latest press releases in a timely fashion and an easy-to-understand manner.

Result of IR-Activities

We conduct various IR activities to explain management situations and policies to unitholders in order to establish a bidirectional communication with unitholders, obtaining feedback and utilizing their perspectives in our management.

IR Activities in 2022

Briefing session on financial results with institutional investors	2 times
Individual meetings with institutional investors	91 times

External Assessment

All Japanese Listed Companies' Website Ranking

Nikko Investor Relations Co., Ltd. announces a valuation of websites of all listed companies by investigating the degree of information disclosure based on objective evaluation items from its unique perspective.







"AAA Website" in 2022

"AAA Website" in 2021

"AAA Website" in 2020







"AAA Website" in 2019

"AAA Website" in 2018

"AAA Website" in 2017

Internet IR Award

Daiwa Investor Relations Co. Ltd. evaluates and grades the websites of all listed companies based on objective evaluation from its unique perspective and selects those companies which have created especially excellent IR websites and used them in their information disclosure and communication activities in an effective manner.





Internet IR "Grand Prize" in 2016



Governance Initiatives



Governance

Corporate Governance

Policy and Approach

In order to contribute to the realization of a sustainable society, we aim to maximize unitholder value over the medium to long term.

We believe that it is absolutely imperative to remain a company that is trusted by society.

By firmly acknowledging this belief, MHR and MIM work on building fair and effective corporate governance and strive to enhance internal control through thorough compliance and risk management based on an appropriate compliance and internal control structure.

Corporate Governance

In addition to a general meeting of all unitholders, MHR's governance structure consists of one executive director, four supervisory directors, the board of directors and an accounting auditor as required by the Act on Investment Trusts and Investment Corporations.

The executive director undertakes executive management and represents MHR. The supervisory directors oversee the executive director's performance of the position's duties.

The board of directors is comprised of the executive director and the supervisory directors and makes important decisions regarding the execution of MHR's duties, such as approval of the executive director's execution of MHR's important duties and approval of financial statements.

The executive director reports to the supervisory directors from time to time regarding the status of asset management, compliance and risk management and other matters.

Each supervisory director oversees the execution of duties by the executive director through the reporting on investigation requested by the supervisory directors.

The Accounting Auditor performs the audit of financial statements etc. of MHR and reports to the supervisory directors in the event of discovering any serious actions in violation of laws and regulations or actions violating the proper execution of duties by the executive director.

For details on the following, please see "Investor Relations – IR Library – Securities Reports – 1. MHR's Outlook – (4) MHR's Organization – 1) MHR's Governance."

- General Meeting of Unitholders
- Executive Director, Supervisory Directors and Board of Directors
- Accounting Auditor
- Supervisory organization, personnel and procedures through internal controls and Supervisory Directors
- Coordination between supervision through internal controls/Supervisory Directors and Accounting Audit
- Status of MHR's management structure for related entities



Corporate Governance

Management Profiles (as of October 25, 2023)

Name		Brief Profile	Equity Owned
Executive Director Hideyuki Isobe	April 1993 May 2002 June 2002 November 2003 April 2005 October 2005 July 2007 November 2007 April 2008 June 2010	Mitsui Fudosan Co., Ltd. MBA from Wharton School, University of Pennsylvania Colony Capital Asia Pacific Mori Building Urban Fund Management Co., Ltd. (presently, Mori Building Investment Management Co., Ltd.) Mori Building Investment Management Co., Ltd, General Manager of Business Development Division Mori Building Investment Management Co., Ltd, General Manager of Investment Department Mori Building Investment Advisory Department Mori Building Co. Ltd., General Manager of Finance Planning Department, Finance Division Mori Building Co. Ltd., General Manager of the Business Development Department, Finance Division Mori Building Investment Management Co., Ltd. President & CEO (current post) Mori Hills REIT Investment Corporation, Executive Director (current post)	0
Supervisory Director (The chairperson of the Board of Directors) Masakuni Tamura	April 1977 September 1985 October 1986 February 1990 September 1990 April 1997 April 2004 February 2006 January 2018	Mitsui Construction Co., Ltd. (presently, Sumitomo Mitsui Construction Co., Ltd.) Seconded to Mitsui Trust Bank, Ltd. (presently, Sumitomo Mitsui Trust Bank, Ltd.), Real Estate Department Sigma Planning Institute, Inc. Registered as Real Estate Appraiser Sigma Planning Institute, Inc., Director ARC Brain, President (current post) Meikai University, Faculty of Real Estate Sciences, Department of Real Estate Sciences and Meikai University, Graduate School of Real Estate Sciences, Part-Time Lecturer Mori Hills REIT Investment Corporation, Supervisory Director (current post) Japan Medical Solutions Co., Ltd., Director (current post)	0
Supervisory Director Koji Nishimura	April 1992 April 1992 April 2004 November 2004 December 2014 April 2017 June 2018 October 2020 June 2023	Registered as attorney Joined Matsuo Law Offices Chuo University Faculty of Law, Full-time Lecturer (current post) Matsuo & Kosugi, Partner (current post) Seraku Co., Ltd., External Director (current post) Mori Hills REIT Investment Corporation, Supervisory Director (current post) Ocean Network Express Holdings, Ltd. Auditor (current post) Plus Alpha Consulting Co., Ltd., External Director (current post) KITAZAWA MUSEUM OF ART, Councilor (current post)	0

Name	Name Brief Profile		Equity Owned
Supervisory Director Miyako Ishijima	April 1990 April 1990 September 2015 September 2020 April 2021 June 2021	Registered as attorney Joined Kizawa Fujiwara Law Offices (presently, Hashimoto Sogo Law Offices) Member of Housing Dispute Examination committee in Tokyo Bar Association (current post) Opened Ishijima Law Office (current post) Mori Hills REIT Investment Corporation, Supervisory Director (current post) Vice Chairperson of Committee on Housing Dispute Settlement Agencies in Japan Federation of Bar Associations (current post)	0
Supervisory Director Emi Kitamura	April 1987 December 1990 September 1995 December 1998 August 1999 October 2005 September 2010 June 2013 May 2017 April 2021	Joined Yasuda Trust & Banking Co., Ltd. (presently, Mizuho Trust & Banking Co., Ltd.) Registered as Real Estate Appraiser Joined Mimura Tax & Accounting Registered as Certified Public Accountant Registered as Certified Public Tax Accountant Mimura Tax & consulting, Partner Mimura Tax & consulting, Representative (current post) Miyairi Valve Mfg. Co., Ltd. Auditor (current post) TSUNAGU GROUP HOLDINGS Inc. Auditor (current post) Mori Hills REIT Investment Corporation, Supervisory Director (current post)	0

(Note) Executive Director and Supervisory Director may be officers of corporations other than those listed above, but none of them has any interest in MHR.

Independence of supervisory directors and chairperson of the Board of Directors

Four supervisory directors are independent directors pursuant to the Act on Investment Trusts and Investment Corporations.

The chairperson of the Board of Directors is Masakuni Tamura, Supervisory Director.

Policy on gender diversity concerning director composition

The policy is to support and respect gender-diversity-oriented approaches and we aim to make the percentage of female directors 30% or more.

Current percentage of female directors: $40_{\%}$

Contents

Corporate Governance

Criteria for Electing Directors

Directors of MHR are elected based on the following criteria and on the condition that they are not disqualified per the stipulations in the Act on Investment Trusts and Investment Corporations, and related laws.

Directors are appointed as a result of the resolution of a General Meeting of Unitholders.

Criteria for Electing Directors

Title	Name	Reasons for Election	Status of Attendance in 33rd fiscal period ended January 31, 2023
Executive Director	Hideyuki Isobe	Mr. Isobe was elected with the expectation that he would be able to undertake business management as Executive Director based on his knowledge and experience, etc. in the real estate financing business from a broad perspective.	5/5 times (100%)
Supervisory Director (The chairperson of the Board of Directors)	Masakuni Tamura	Mr. Tamura was elected with the expectation that he would be able to oversee the Company's management based on his knowledge and experience, etc. as a Real Estate Appraiser from a broad perspective.	5/5 times (100%)
Supervisory Director	Koji Nishimura	Mr. Nishimura was elected with the expectation that he would be able to oversee the Company's management based on his knowledge and experience, etc. as a lawyer from a broad perspective.	5/5 times (100%)
Supervisory Director	Miyako Ishijima	Ms. Ishijima was elected with the expectation that she would be able to oversee the Company's management based on her knowledge and experience, etc. as a lawyer from a broad perspective.	5/5 times (100%)
Supervisory Director	Emi Kitamura	Ms. Kitamura was elected with the expectation that she would be able to oversee the Company's management based on her knowledge and experience, etc. as an expert of accounting, tax, and real estate from a broad perspective.	5/5 times (100%)

Skills Matrix of Directors

Title	Name	Corporate Management	Finance and Accounting	Legal, Risk Management and Compliance	Real Estate	Sustainability ESG
Executive Director	Hideyuki Isobe	0	0	0	0	0
Supervisory Director (The chairperson of the Board of Directors)	Masakuni Tamura				0	0
Supervisory Director	Koji Nishimura			0		
Supervisory Director	Miyako Ishijima			0		
Supervisory Director	Emi Kitamura		0		0	

(Note) The above table shows the representative skills of each director and does not contain all of the areas of knowledge and experience.

Evaluation of the Effectiveness of MHR's Board of Directors

Self-evaluation is conducted once a year to identify issues and improve the effectiveness of MHR's Board of Directors.

The evaluation conducted in May 2023 confirmed a generally high assessment and that the effectiveness of MHR's Board of Directors has been attained. Furthermore, the evaluation of providing training opportunities and market trend information, etc. to the directors has been deemed beneficial, therefore we will continue to implement them in the future.

Reflecting this period's self-evaluation, MHR will continue to strive to further improve the effectiveness of MHR's Board of Directors.

Corporate Governance

Director Pay, Director Equity Policy

Directors of MHR may not buy or sell investment units of MHR in order to prevent insider trading as stipulated in the Insider Trading Management Regulations of MHR.

Director Pay

Title	Name	Main Concurrent Position	Total amount of compensation in 33rd fiscal period ended January 31, 2023 (thousand yen)
Executive Director	Hideyuki Isobe	Mori Building Investment Management Co., Ltd., President & CEO	-
	Masakuni Tamura	ARC Brain, President	2,100
Supervisory	Koji Nishimura	Matsuo & Kosugi, Partner, Attorney	2,100
I:	Miyako Ishijima	Ishijima Law Office, Representative	2,100
	Emi Kitamura	Mimura Tax & consulting, Representative	2,100

(Note) Executive Director Isobe also serves as the President & CEO of MIM and does not receive remuneration as Executive Director of MHR.

Auditor

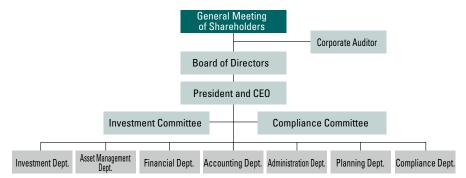
Auditor	Continuing Auditor Tenure
Ernst & Young ShinNihon LLC	From February 2006 to the present

Auditor's Remuneration

	29th fiscal period ended January 31, 2021	30th fiscal period ended July 31, 2021	31st fiscal period ended January 31, 2022	32nd fiscal period ended July 31, 2022	33rd fiscal period ended January 31, 2023
Fees in relation to the Audit and Attestation Services	12,900 thousand yen	12,700 thousand yen	12,900 thousand yen	12,900 thousand yen	13,200 thousand yen
Fees in relation to the non-Audit Services	6,300 thousand yen	5,300 thousand yen	2,800 thousand yen	0 yen	0 yen

Structure of Asset Management for the Investment Corporation

MHR entrusts the management of its assets to its asset management company. The following is the organizational structure of MHR's asset management company.



For a summary of each process, please see "Investor Relations – IR Library – Securities Reports – 1. MHR's Outlook – (4) MHR's Organization – 2) MHR's Operational Structure."

Status of MIM's Board of Directors' Meeting

Title	Name	Status of Attendance at the Board of Directors' Meeting in Fiscal Year 2022
President & CEO	Hideyuki Isobe	11/11 times (100%)
Director	Kojiro Segawa	11/11 times (100%)
Director	Toshio Takano	11/11 times (100%)
Auditor	Atsushi Suginobu	11/11 times (100%)

(Note) Mr. Takano retired as Director on June 21, 2023, and Mr. Yamamoto was appointed as Managing Director on the same date.

Internal Audit Structure

MIM has set up its Internal Audit Regulations and the General Manager of Compliance Department works as Internal Audit Manager under President & CEO. Internal audits shall be conducted every year targeting operations of all departments while also receiving support through outsourcing to outside specialized institutions, after formulating the internal audit plan encompassing a broad range of items including corporate ethics.

If problems are found, the Internal Audit Manager will give recommendations and instructions for improvement to the relevant departments, and the results of the audits will be reported to the directors of MIM.

Compliance and Corporate Ethics

Policy and Approach

From the viewpoint of securing the trust of financial markets and individual investors, financial institution business operators are required to have a management attitude that emphasizes compliance. MHR and MIM recognize that failure to ensure compliance is as an extremely serious risk factor and could diminish our public confidence and business base.

By firmly acknowledging this fact, MHR and MIM strictly adhere to various laws and regulations in order to fulfill our public obligations and to faithfully and fairly engage in corporate activities as a basic principle of management. MHR and MIM strive for thorough compliance, holding a high ethical sense in our operations.

Status and efforts for compliance with laws and regulations

The team at MIM, with the board of directors at the top, along with the President & CEO, the Compliance Department, the Compliance Officer and the Compliance Committee determine and verify various matters concerning compliance in accordance with their respective authorities and responsibilities.

MIM has established a "Compliance Manual" which states the compliance-related principles, as well as internal regulations to control major risks related to compliance such as prevention of transactions involving conflicts of interest and blocking of relations with anti-social forces. MIM strives to prevent problems by maintaining and thoroughly informing all executives and employees through periodic training etc. In addition, MIM introduced monitoring and consultation systems such as internal audit and internal reporting procedures to find and correct problems proactively.

The status of these efforts is reported to the board of directors and utilized for periodic risk assessment.

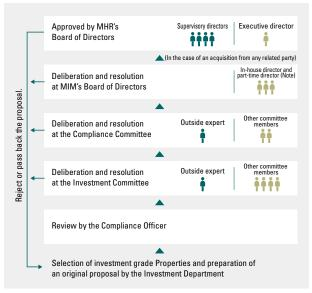
Process to Counter Transactions Involving Conflicts of Interest

For details, please see "Investor Relations – IR Library – Report on the Management Structure and System of the Issuer of Real Estate Investment Trust Units and Related Parties – 2. Management Structure and System of the Investment Corporation and the Asset Manager – (3) Policies on Transactions Involving Conflicts of Interest."

Report on the Management Structure and System of the Issuer of Real Estate Investment Trust Units and Related Parties

https://www.mori-hills-reit.co.jp/en/ir/library/Investment/tabid/293/Default.aspx

Process to Counter Transactions Involving Conflicts of Interest



(Note)

The Director (Part-time) is unable to participate in the resolution of the Board of Directors since this individual will be considered a board member of a related party when acquiring asset from a related party.

Initiatives Against Transactions Involving Conflicts of Interest

MIM shall perform its business in good faith and with the due care of a prudent manager for MHR in line with the purpose of the investment management business, and is well aware that failure to ensure thorough compliance, especially inappropriate transactions or transactions involving conflicts of interest with the sponsor company group, may undermine investors' trust in the securities markets, the corporate management base of MHR and MIM.

Therefore, MIM will use its efforts to prevent any negative impact from transactions involving conflicts of interest and carry out strict compliance as above.

Compliance and Corporate Ethics

Blocking relations with Anti-Social Forces

MIM provides a statement on "severing all ties, including business ties, with anti-social forces" in its "basic rules on response to anti-social forces."

Accordingly, MIM endeavors to develop an internal structure, such as assigning a person responsible for overseeing and managing responses to anti-social forces and a person responsible for preventing unjust demands, and also periodically ensuring that all officers and employees are thoroughly informed of how to respond to anti-social forces, etc. through in-house training, etc.

Preventing Fraud and Corruption

MIM has formulated a "Compliance Manual" that sets forth the corporate ethics standards such as principles of compliance-related behavior, strict compliance with various laws and regulations including banning bribery, banning insider trading, prohibiting acts that may cause conflicts of interests such as corporate entertainment, gifts and acceptance of benefits that gives rise to public suspicion or distrust.

When a compliance violation or fact of doubt of such is recognized, it is prescribed to report that matter immediately to the Compliance Officer, and when the compliance officer deems it necessary in compliance with law regulations, and other rules, the matter will be reported to the president of MIM and the compliance committee for execution of appropriate measures.

With regard to these prohibited acts, under the system with the president of the asset manager being the person ultimately responsible for compliance and the Compliance Officer being the person responsible for overseeing compliance, we regularly conduct sessions on prevention of fraud and corruption and other corporate ethics standards to familiarize all employees including contract employees and part-timers with these issues and have established

a monitoring and consultation system incorporating an internal auditing and whistleblowing system which is official and anonymous and allow whistleblower to report directly to external attorneys for prevention of problems as well as early detection and correction.

In addition, regarding "transactions with new companies" and "transactions with intermediary agents," which are determined as being high-risk in risk assessment, MHR will notify to and confirm with the counterparty mutually MHR's policy to prevent fraud and corruption, as well as conduct checks regarding anti-social forces, insider information management structure, etc. in due diligence of the counterparty. Furthermore, in its internal auditing, MHR develops a system to confirm if there are any suspicious points in accordance with the items clarified at the risk assessment.

Compliance Record

	FY2018	FY2019	FY2020	FY2021	FY2022
No. of compliance sessions held	4	3	3	4	4
Total amount of political donations [yen]	0	0	0	0	0
No. of cases of exposure related to fraud and corruption	0	0	0	0	0
No. of cases of punishment/dismissal related to fraud and corruption	0	0	0	0	0
Reconciliation cost of penalties/punishment related to fraud and corruption [yen]	0	0	0	0	0

Whistleblower System

We have established a Whistleblower Protection System which is official and anonymous and allows all officers and employees of MIM (including contract employees, part-timers, retired employees, etc.) and all employees of its business partners (including contract employees, part-timers, retired employees, etc.) to report directly to external attorneys regarding acts that violate laws, internal rules, action principles and other acts that may be contrary to corporate ethics etc.

We strive to thoroughly inform all officers and employees to prevent, to detect and to correct problems at an early stage.

In the event of whistleblowing, the Investigation Committee with members appointed by external lawyers will conduct necessary investigations and countermeasures in accordance with MIM's "Whistleblower Protection Regulations" by considering the confidentiality of the whistleblower and the privacy of the concerned parties.

Whistleblowers are provided legal protection under the Whistleblower Protection Act, and we prohibit retaliatory actions such as detrimental treatment and harassment due to whistleblowing and take appropriate measures to protect whistleblowers and to make "Whistleblower Protection Regulations" works properly.

Appropriate measures will be taken so that the work environment will not deteriorate after whistleblowing.

Number of reports and outline of corrective measures

	FY2018	FY2019	FY2020	FY2021	FY2022
Number of reports and corrective measures	0	0	0	0	0

Risk Management

Policy and Approach

There are various risks in corporate activities. When these risks materialize it may lead to a decline in business performance and a decrease in social confidence.

MHR and MIM are well aware that various risks in business execution may undermine our corporate value.

We identify risks according to changes in public perceptions and the business environment as well as implement appropriate monitoring and responses to prevent and minimize damage at the time of occurrence of incident.

Risk Management Structure

MIM has established Risk Management Regulations. The Board of Directors oversees the development of risk management policies and the development of an appropriate risk management system.

In addition, MHR's Board of Directors will periodically receive reports from MIM and supervise risk management overall.

The practical operation will be carried out with the Compliance Officer of MIM being the supervisor and the General Manager being responsible for risk management of each department.

We will identify various risks related to the tasks involved, including ESG risks, management risks, financial risks, administrative risks and system risks, and monitor the appropriate level of each risk.

Furthermore, the Compliance Officer periodically reports the status of risk management to MIM's Board of Directors and MHR's Board of Directors where necessary measures are confirmed and the effectiveness of the risk management process is reviewed.

Information Security

Leakage of information will compromise the trust of the company and it will be a great inconvenience to various stakeholders including our unitholders.

MIM has established Information Management Regulations and has adopted steps to prevent the leakage of information to implement appropriate management of information handled in business. The Information Manager makes efforts to strengthen information security by monitoring usage and strengthening systems.

Contents

SASB Standards Comparison Table

[Sustainability Disclosure Topics & Accounting Metrics]

Topic	Code	Accounting Metric	Property Subsector	FY2020	FY2021	FY2022	
	IF-RE-130a.1	Energy consumption data assurance on a parameters of total floor area. 1	Office	90.1%	90.3%	90.3%	
	IF-RE-130a.1	Energy consumption data coverage as a percentage of total floor area*1	Retail Properties	34.0%	34.0%	34.0%	
		Total energy consumed by portfolio area with data coverage	Office	182,435GJ	180,891GJ	184,781GJ	
		local energy consumed by portiono area with data coverage	Retail Properties	1,896GJ	1,845GJ	1,838GJ	
	IF-RE-130a.2	Percentage grid electricity	Office	59.0%	59.5%	59.2%	
	IF-NE-130a.2	referrage gnd electricity	Retail Properties	46.5%	46.1%	44.2%	
		Persentage renovable electricity	Office	0.0%	0.0%	0.0%	
		Percentage renewable electricity	Retail Properties	0.0%	0.0%	0.0%	
		Like-for-like percentage change in energy consumption for the portfolio area with data	Office	△12.5%	△2.1%	△0.2%	
	IF-RE-130a.3	coverage	Retail Properties	+6.3%	△2.7%	△3.0%	
Energy Management	IF-NE-130a.3	Percentage of area with data coverage	Office	90.0%	90.0%	90.2%	
Wanagement		reicentage of area with data coverage	Retail Properties	34.0%	34.0%	34.0%	
		Percentage of eligible portfolio that has an energy rating*2	Office	8.4%	10.2%	10.6%	
		referringe of eligible portiolio that has an energy fating	Retail Properties	0.0%	0.0%	0.0%	
	IF-RE-130a.4	E-130a.4 Percentage of eligible portfolio that is certified to ENERGY STAR		Not applicable as the ENERGY STAR Program does not cover real estate in Japan.			
		(Reference) Percentage of eligible portfolio that is certified to green building	Office	91.1%	91.4%	91.4%	
		certification*3	Retail Properties	0.0%	0.0%	0.0%	
	IF-RE-130a.5	Description of how building energy management considerations are integrated into property investment analysis and operational strategy	Please refer to the "Green Building Certification" and "Clima section of this report page 26-27 and 28-35 for more inform		•		

^{*1} Calculated based on the area taking into consideration the percentage of rights held by MHR at each property. Laforet Harajuku (land) is excluded from the target of calculation. The same applies hereinafter.

^{*2} Targeting properties that have received the certification of "Top-Level Facility" by the Tokyo Metropolitan Government.

^{*3} Percentage of eligible property that has CASBEE certification or DBJ Green Building certification.

^{*4} Each fiscal year indicates the period from April 1 of the relevant year to March 31 of the following year or the figure as of the end of March of the following year. The same applies hereinafter.

SASB Standards Comparison Table

[Sustainability Disclosure Topics & Accounting Metrics]

Topic	Code	Accounting Metric	Property Subsector	FY2020	FY2021	FY2022
		Water withdrawal data coverage as a percentage of total floor area	Office	90.1%	90.3%	90.3%
	IF-RE-140a.1	Water withdrawal data coverage as a percentage of total floor area	Retail Properties	34.0%	34.0%	34.0%
		Water withdrawal data coverage as a percentage of total floor area in regions with High or Extremely High Baseline Water Stress	There are no prop baseline water st		gions with high or e	extremely high
		Total water withdrawn by portfolio area with data coverage	Office	174,273 m³	180,212 m³	206,145m³
	IF-RE-140a.2	Total water withdrawn by portiono area with data coverage	Retail Properties	107 m³	95 m³	96m³
Water		Percentage in regions with High or Extremely High Baseline Water Stress	There are no properties located in regions with high or extremely high baseline water stress.			
Management		Like-for-like percentage change in water withdrawn for portfolio area with data coverage	Office	△30.8%	+0.4%	+13.8%
	IF-RE-140a.3		Retail Properties	△17.8%	△10.6%	+1.0%
	11-11L-140a.5		Office	90.0%	90.0%	90.2%
		Percentage of area with data coverage	Retail Properties	34.0%	34.0%	34.0%
	IF-RE-140a.4	Description of water management risks and discussion of strategies and practices to mitigate those risks		e "Resource Recyc 86 for more informa	ling (Water and Wastion.	ste)" section of

Topic	Code	Accounting Metric	Property Subsector	FY2020	FY2021	FY2022
IF-RE-410a.1		Percentage of new leases that contain a cost recovery clause for resource efficiency related capital improvements	_			
		Associated leased floor area	_			
		Percentage of tenants that are separately metered or sub-metered for grid electricity	Office	85.6%	85.8%	85.8%
Management of Tenant	IF-RE-410a.2	consumption	Retail Properties	0.0%	0.0%	0.0%
Sustainability	IF-RE-410a.2		Office	85.6%	87.7%	87.7%
Impact	Impact	Percentage of tenants that are separately metered or sub-metered for water withdrawals	Retail Properties	0.0%	0.0%	0.0%
	IF-RE-410a.3	Discussion of approach to measuring, incentivizing, and improving sustainability impacts of tenants	Please refer to the information.	e "Green Lease" se	ction of this report	page 35 for more

SASB Standards Comparison Table

[Sustainability Disclosure Topics & Accounting Metrics]

Topic	Code	Accounting Metric	Property Subsector	FY2020	FY2021	FY2022
IF-RE-450a.1	IE DE 4500 1	Area of properties located in 100-year flood zones*	Office	9.6%	9.4%	9.4%
	Area of properties located in 100-year flood zones	Retail Properties	0.0%	0.0%	0.0%	
Climate Change Adaptation	IF-RE-450a.2	Description of climate change risk exposure analysis, degree of systematic portfolio exposure, and strategies for mitigating risks		e "Strategy -Climato e 31-33 for more in		Analysis-" section

^{*} Targeting properties located in areas where inundation of over 0 meters is assumed to occur due to rainfall that happens once in 10 to 100 years, based on "Flood Inundation Assumption Area: Article 1.1 Version" of Digital National Land

[Activity Metrics]

Activity Metric	Code	Property Subsector	FY2020	FY2021	FY2022
Number of assets	IF-RE-000.A	Office	8	8	8
Number of assets	Ir-ne-000.A	Retail Properties	2	2	2
Leasable floor area	IF-RE-000.B	Office	16,809 m²	171,482 m²	171,477 m²
		Retail Properties	7,472 m²	7,472 m²	7,472 m²
Percentage of		Office	8.6%	8.4%	8.3%
indirectly managed assets	IF-RE-000.C	Retail Properties	100%	100%	100%
Average occupancy rate	IE DE 000 D	Office	99.0%	97.8%	98.9%
	IF-RE-000.D	Retail Properties	94.5%	88.9%	98.0%

^{*} Each fiscal year indicates the figure as of the end of January of the following year.

GRI Standards Comparison Table • This report was prepared in accordance with the GRI Standards Core option.

[General Disclosures]

GRI Standards 100 series (items in common) Core option disclosures are indicated by ☆.

		Disclosure Title	References	
GRI 102: General Disclosures	Organizational profile			
2016	102-1 ☆	Name of the organization	P5 Company Data	
	102-2 ☆	Activities, brands, products, and services	P7-8 Investment Policy Portfolio List https://www.mori-hills-reit.co.jp/en/portfolio/list/tabid/186/Default.aspx	
	102-3 ☆	Location of headquarters	P5 Company Data	
	102-4 ☆	Location of operations	P5 Company Data	
	102-5 ☆	Ownership and legal form	P5 Company Data	
	102-6 ☆	Markets served	P7-8 Investment Policy P12-15 Market Conditions, Competitive Advantage and Strategy	
	102-7 ☆	Scale of the organization	P5 Company Data	
	102-8 ☆	Information on employees and other workers	P42 Personnel Data	
	102-9 ☆	Supply chain	P7-8 Investment Policy	
	102-10 ☆	Significant changes to the organization and its supply chain	Not applicable	
	102-11 ☆	Precautionary principle or approach	P19 Risks and Opportunities P20 Approach and System P25 Environment Management System (EMS) P61 Risk Management Structure	
	102-12 ☆	External initiatives	P28 External Initiatives / Support for / Response to the TCFD Recommendations	
	102-13 ☆	Membership of associations	P5 Company Data	
	Strategy			
	102-14 ☆	Statement from senior decision-maker	P6 Message from the Management	
	102-15 ☆	Key impacts, risks, and opportunities	P31-33 Strategy -Climate-Related Scenario Analysis-	
	Ethics and	integrity		
	102-16 ☆	Values, principles, standards, and norms of behavior	P3 Basic Policy P59 Status and efforts for compliance with laws and regulations	
	102-17	Mechanisms for advice and concerns about ethics	P60 Whistleblower System	

[General Disclosures]

● GRI Standards 100 series (items in common) Core option disclosures are indicated by ☆.

		Disclosure Title	References
GRI 102: General Disclosures	Governand	ce	
2016	102-18 ☆	Governance structure	P55 Corporate Governance
	102-19	Delegating authority	P20 Sustainability Promotion System
		,	P58 Structure of Asset Management for the Investment Corporation
	102-20	Executive-level responsibility for economic, environmental, and social topics	P20 Sustainability Promotion System
	102-21	Consulting stakeholders on economic, environmental, and social topics	P39 Stakeholder Engagement
	102-22	Composition of the highest governance body and its committees	P56 Management Profiles
	102-23	Chair of the highest governance body	P56 Management Profiles
	102-24	Nominating and selecting the highest governance body	P57 Criteria for Electing Directors
	102-25	Conflicts of interest	P59 Initiatives Against Transactions Involving Conflicts of Interest
	102-26	Role of highest governance body in setting purpose, values, and strategy	P20 Sustainability Promotion System
	102-27	Collective knowledge of highest governance body	_
	102-28	Evaluating the highest governance body's performance	P57 Evaluation of the Effectiveness of MHR's Board of Directors
	102-29	Identifying and managing economic, environmental, and social impacts	P21 Important ESG Issues (Materiality)
	102-30	Effectiveness of risk management processes	P19 Risks and Opportunities P30 Risk Management -Climate Change Risk Management- P61 Risk Management Structure
	102-31	Review of economic, environmental, and social topics	P20 Sustainability Promotion System
	102-32	Highest governance body's role in sustainability reporting	P2 Editorial Policy
	102-33	Communicating critical concerns	P61 Risk Management Structure
	102-34	Nature and total number of critical concerns	P60 Whistleblower System
	102-35	Remuneration policies	P58 Director Pay, Director Equity Policy
	102-36	Process for determining remuneration	P58 Director Pay, Director Equity Policy
	102-37	Stakeholders' involvement in remuneration	-
	102-38	Annual total compensation ratio	_
	102-39	Percentage increase in annual total compensation ratio	_

[General Disclosures]

● GRI Standards 100 series (items in common) Core option disclosures are indicated by ☆.

		Disclosure Title	References			
GRI 102: General Disclosures	Stakehold	Stakeholder engagement				
2016	102-40 ☆	List of stakeholder groups	P39 Stakeholder Engagement			
	102-41 ☆	Collective bargaining agreements	P41 Labor-Management Relations / Collective Bargaining Agreement			
	102-42 ☆	Identifying and selecting stakeholders	P39 Stakeholder Engagement			
	102-43 ☆	Approach to stakeholder engagement	P39 Stakeholder Engagement			
	102-44 ☆	Key topics and concerns raised	P39 Stakeholder Engagement			
	Reporting	practice				
	102-45 ☆	Entities included in the consolidated financial statements	Disclosure Materials for Financial Results https://www.mori-hills-reit.co.jp/en/ir/library/tabid/209/Default.aspx			
	102-46 ☆	Defining report content and topic Boundaries	P2 Editorial Policy			
	102-47 ☆	List of material topics	P22 Important ESG Issues (Materiality)			
	102-48 ☆	Restatements of information	Not applicable			
	102-49 ☆	Changes in reporting	Not applicable			
	102-50 ☆	Reporting period	P2 Reporting Period			
	102-51 ☆	Date of most recent report	P2 Issued			
	102-52 ☆	Reporting cycle	P2 Issued			
	102-53 ☆	Contact point for questions regarding the report	P2 Contact			
	102-54 ☆	Claims of reporting in accordance with the GRI Standards	P2 Editorial Policy * This report was prepared in accordance with the GRI Standards Core option.			
	102-55 ☆	GRI content index	GRI Content Index			
	102-56 ☆	External assurance	P29 Indicators and Targets -Reduction in Greenhouse Gas Emissions-			

Find A Page

67

Contents

[Material Items] Material items are indicated by ★

The correlation between the five priority issues identified by MHR and the GRI Standards' material items is organized as follows. In addition to the material items, the GRI Standards Index includes some related items.

	Material Issues	Material Aspects in GRI Standards				
	 Reduce greenhouse gas emissions and promote energy saving at owned properties Use of renewable energy 	302 : Energy 305 : Emissions				
E	• Coexist with nature	304 : Biodiversity 307 : Environmental Compliance				
	Response to sustainability certifications	417 : Marketing and Labeling				
	BCP measures (disaster prevention and building resilience)Tenants' health, comfort and convenience	413 : Local Communities 416 : Customer Health and Safety				
	Respect for human rights Promote diversity	405 : Diversity and Equal Opportunity 406 : Non-discrimination 407 : Freedom of Association and Collective Bargaining				
S	Talent development	404 : Training and Education				
	 Promote a healthy and comfortable work environment and improve employee's work/life balance Increase employee's satisfaction 	401 : Employment 403 : Occupational Health and Safety				
	Mutual communication with Stakeholders	(404 : Training and Education) (406 : Non-discrimination) (413 : Local Communities)				
G	 Strive for fair and effective corporate governance Adhere to compliance and corporate ethics Prevent conflict-of-interest transactions Identify risks and manage responses Respond to requests for ESG information disclosure 	205 : Anti-corruption 419 : Socioeconomic Compliance				

[Material Items] Material items are indicated by ★

• GRI Standards 200 series (Economic topics)

		Disclosure Title	References				
Economic Performance							
GRI 201: Economic Performance 2016	201-1	Direct economic value generated and distributed	P10 Value Creation Process P16-18 Financial and Non-Financial Highlights P77 Major Financial Data				
	201-2	Financial implications and other risks and opportunities due to climate change	P19 Risks and Opportunities P31-33 Strategy -Climate-Related Scenario Analysis-				
	201-3	Defined benefit plan obligations and other retirement plans	Disclosure Materials for Financial Results https://www.mori-hills-reit.co.jp/en/ir/library/tabid/209/Default.aspx				
	201-4	Financial assistance received from government	Not applicable				
Market Presence							
GRI 202: Market Presence 2016	202-1	Ratios of standard entry level wage by gender compared to local minimum wage	_				
	202-2	Proportion of senior management hired from the local community	_				
ndirect Economic Impacts							
GRI 203: Indirect Economic Impacts 2016	203-1	Infrastructure investments and services supported	P48-50 Actual Results of Urban Redevelopment Projects				
	203-2	Significant indirect economic impacts	P48-50 Actual Results of Urban Redevelopment Projects				
Procurement Practices							
GRI 204: Procurement Practices 2016	204-1	Proportion of spending on local suppliers	Our spending on suppliers is 100% on domestic suppliers.				
★Anti-corruption							
GRI 103: Management Approach 2016	103-1	Explanation of the material topic and its boundary					
	103-2	The management approach and its components	P59-60 Compliance and Corporate Ethics				
	103-3	Evaluation of the management approach					
GRI 205: Anti-corruption 2016	205-1	Operations assessed for risks related to corruption	P60 Preventing Fraud and Corruption				
		Communication and training about anti-corruption policies and procedures	P60 Preventing Fraud and Corruption				
		Confirmed incidents of corruption and actions taken	P60 Preventing Fraud and Corruption				
Anti-competitive Behavior							
GRI 206: Anti-competitive Behavior 2016	206-1	Legal actions for anti-competitive behavior, anti-trust, and monopoly practices	_				

[Material Items] Material items are indicated by ★

• GRI Standards 200 series (Economic topics)

		Disclosure Title	References
Tax			
GRI 207 : Tax 2019	207-1	Approach to tax	_
	207-2	Tax governance, control, and risk management	_
	207-3	Stakeholder engagement and management of concerns related to tax	_
	207-4	Country-by-country reporting	_

[Material Items] Material items are indicated by ★

• GRI Standards 300 series (Environmental topics)

		Disclosure Title	References				
Materials	'						
GRI 301: Materials 2016	301-1	Materials used by weight or volume	Not applicable				
	301-2	Recycled input materials used	Not applicable				
	301-3	Reclaimed products and their packaging materials	Not applicable				
★Energy							
GRI 103: Management Approach 2016	103-1	Explanation of the material topic and its boundary	P28-35 Climate Change				
	103-2	The management approach and its components					
	103-3	Evaluation of the management approach					
GRI 302: Energy 2016	302-1	Energy consumption within the organization	P28-35 Climate Change P29 Indicators and Targets -Reduction in Greenhouse Gas Emissions-				
	302-2	Energy consumption outside of the organization	P29 Indicators and Targets -Reduction in Greenhouse Gas Emissions-				
	302-3	Energy intensity	P29 Indicators and Targets -Reduction in Greenhouse Gas Emissions-				
	302-4	Reduction of energy consumption	P29 Indicators and Targets -Reduction in Greenhouse Gas Emissions-				
	302-5	Reductions in energy requirements of products and services	P34 Promotion of Energy Saving				

[Material Items] Material items are indicated by ★

• GRI Standards 300 series (Environmental topics)

		Disclosure Title	References				
Water and Effluents							
GRI 303: Water and Effluents 2018	303-1	Interactions with water as a shared resource	P36 Resource Recycling (Water and Waste)				
	303-2	Management of water discharge-related impacts	_				
	303-3	Water withdrawal	P36 Effective Use of Water Resources				
	303-4	Water discharge	_				
	303-5	Water consumption	_				
★ Biodiversity							
GRI 103: Management Approach 2016	103-1	Explanation of the material topic and its boundary					
	103-2	103-2 The management approach and its components P38 Increasing Greenery and Biodiversity					
	103-3	Evaluation of the management approach					
GRI 304: Biodiversity 2016	304-1	Operational sites owned, leased, managed in, or adjacent to, protected areas and areas of high biodiversity value outside protected areas	P38 Biodiversity				
	304-2	Significant impacts of activities, products, and services on biodiversity	P38 Biodiversity				
	304-3	Habitats protected or restored	P38 Biodiversity				
	304-4	IUCN Red List species and national conservation list species with habitats in areas affected by operations	Not applicable				
★Emissions							
GRI 103: Management Approach 2016	103-1	Explanation of the material topic and its boundary					
	103-2	The management approach and its components	P28-35 Climate Change				
	103-3	Evaluation of the management approach					
GRI 305: Emissions 2016	305-1	Direct (Scope 1) GHG emissions	P29 Indicators and Targets -Reduction in Greenhouse Gas Emissions-				
	305-2	Energy indirect (Scope 2) GHG emissions	P29 Indicators and Targets -Reduction in Greenhouse Gas Emissions-				
	305-3	Other indirect (Scope 3) GHG emissions	P29 Indicators and Targets -Reduction in Greenhouse Gas Emissions-				
	305-4	GHG emissions intensity	P29 Indicators and Targets -Reduction in Greenhouse Gas Emissions-				
	305-5	Reduction of GHG emissions	P29 Indicators and Targets -Reduction in Greenhouse Gas Emissions-				
	305-6	Emissions of ozone-depleting substances (ODS)	-				
	305-7	Nitrogen oxides (NOX), sulfur oxides (SOX), and other significant air emissions	_				

[Material Items] Material items are indicated by ★

• GRI Standards 300 series (Environmental topics)

		Disclosure Title	References
Waste			
GRI 306: Waste 2020	306-1	Waste generation and significant waste-related impacts	P36-37 Resource Recycling (Water and Waste)
	306-2	Management of significant waste-related impacts	P36-37 Resource Recycling (Water and Waste)
	306-3	Waste generated	P37 Promotion of Recycling
	306-4	Waste diverted from disposal	P37 Promotion of Recycling
	306-5	P37 Promotion of Recycling	
★Environmental Compliance			
GRI 103: Management Approach 2016	103-1	Explanation of the material topic and its boundary	
	103-2	The management approach and its components	P25 Environment Management System (EMS)
	103-3	Evaluation of the management approach	
GRI 307: Environmental Compliance 2016	307-1	Non-compliance with environmental laws and regulations	P37 Violations of Environmental Laws and Regulations
Supplier Environmental Assessment			
GRI 308: Supplier Environmental Assessment 2016	RI 308: Supplier Environmental Assessment 2016 308-1 New suppliers that were screened using environmental criteria -		_
	308-2	Negative environmental impacts in the supply chain and actions taken	_

[Material Items] Material items are indicated by ★

		Disclosure Title	References			
★Employment						
GRI 103: Management Approach 2016		Explanation of the material topic and its boundary				
	103-2	The management approach and its components	P40-44 Initiatives with Employees			
	103-3 Evaluation of the management approach					
GRI 401: Employment 2016	401-1	New employee hires and employee turnover	P42 Personnel Data			
	401-2	Benefits provided to full-time employees that are not provided to temporary or part-time employees	P44 Benefits and work / life balance			
	401-3	Parental leave	P44 Child-care Leave System			

[Material Items] Material items are indicated by ★

	Disclosure Title References				
Labor / Management Relations					
GRI 402: Labor / Management Relations 2016	402-1	Minimum notice periods regarding operational changes	_		
★Occupational Health and Safety					
GRI 103: Management Approach 2016	103-1	Explanation of the material topic and its boundary			
	103-2	The management approach and its components	P40-44 Initiatives with Employees		
	103-3	Evaluation of the management approach			
GRI 403 : Occupational Health and Safety 2018	403-1	Occupational health and safety management system	_		
	403-2	Hazard identification, risk assessment, and incident investigation	-		
	403-3	Occupational health services	P44 Benefits and work/life balance		
	403-4	Worker participation, consultation, and communication on occupational health and safety	_		
	403-5	Worker training on occupational health and safety	P44 Benefits and work/life balance		
	403-6	Promotion of worker health	P44 Benefits and work/life balance		
	403-7	Prevention and mitigation of occupational health and safety impacts directly linked by business relationships	P44 Benefits and work/life balance		
	403-8	Workers covered by an occupational health and safety management system	_		
	403-9	Work-related injuries	_		
	403-10	Work-related ill health	_		
★Training and Education					
GRI 103: Management Approach 2016	103-1	Explanation of the material topic and its boundary			
	103-2	The management approach and its components	P40-44 Initiatives with Employees		
		Evaluation of the management approach			
GRI 404: Training and Education 2016	404-1	Average hours of training per year per employee	P42-43 Talent Development Policy / Program		
	404-2	Programs for upgrading employee skills and transition assistance programs	P42-43 Talent Development Policy / Program		
	404-3	Percentage of employees receiving regular performance and career development reviews	P42-43 Talent Development Policy / Program		

[Material Items] Material items are indicated by ★

		Disclosure Title	References			
★Diversity and Equal Opportunity						
GRI 103: Management Approach 2016	103-1	Explanation of the material topic and its boundary				
	1 103-2 The management approach and its components		P56 Policy on gender diversity concerning director composition P40-44 Initiatives with Employees			
	103-3	Evaluation of the management approach				
GRI 405: Diversity and Equal Opportunity 2016	405-1	Diversity of governance bodies and employees	P56 Policy on gender diversity concerning director composition P42 Personnel Data			
	405-2	Ratio of basic salary and remuneration of women to men	_			
★Non-discrimination						
GRI 103: Management Approach 2016	103-1	Explanation of the material topic and its boundary				
	103-2 The management approach and its components P		P40-44 Initiatives with Employees			
	103-3	Evaluation of the management approach				
GRI 406: Non-discrimination 2016		Incidents of discrimination and corrective actions taken	P41 Grievance Reporting and Response to Labor Issues			
★Freedom of Association and Collective Bargaining	9					
GRI 103: Management Approach 2016	103-1	Explanation of the material topic and its boundary				
	103-2	The management approach and its components	P40-44 Initiatives with Employees			
	103-3	Evaluation of the management approach				
GRI 407: Freedom of Association and Collective Bargaining 2016	407-1	Operations and suppliers in which the right to freedom of association and collective bargaining may be at risk	P41 Labor-Management Relations / Collective Bargaining Agreement			
Child Labor						
GRI 408: Child Labor 2016	408-1	Operations and suppliers at significant risk for incidents of child labor	P41 Grievance Reporting and Response to Labor Issues			
Forced or Compulsory Labor						
GRI 409: Forced or Compulsory Labor 2016	409-1	Operations and suppliers at significant risk for incidents of forced or compulsory labor	P41 Grievance Reporting and Response to Labor Issues			
Security Practices						
GRI 410: Security Practices 2016	410-1 Security personnel trained in human rights policies or procedures		_			
Rights of Indigenous						
GRI 411: Rights of Indigenous Peoples 2016	411-1	Incidents of violations involving rights of indigenous peoples	_			

[Material Items] Material items are indicated by ★

		Disclosure Title	References				
Human Rights Assessment							
GRI 412: Human Rights Assessment 2016	412-1	Operations that have been subject to human rights reviews or impact assessments	_				
	412-2	Employee training on human rights policies or procedures	P40 Promoting Respect for Human Rights and Diversity				
	412-3	Significant investment agreements and contracts that include human rights clauses or that underwent human rights screening	_				
★Local Communities							
GRI 103: Management Approach 2016	103-1	Explanation of the material topic and its boundary					
	103-2	The management approach and its components	P45-47 Initiatives with Tenants and Local Communities				
	103-3	Evaluation of the management approach					
GRI 413: Local Communities 2016	413-1	Operations with local community engagement, impact assessments, and development programs	P47 Local Communities				
	413-2	Operations with significant actual and potential negative impacts on local communities	Not applicable				
Supplier Social Assessment							
GRI 414: Supplier Social Assessment 2016	414-1	New suppliers that were screened using social criteria	_				
	414-2	Negative social impacts in the supply chain and actions taken	Not applicable				
Public Policy							
GRI 415: Public Policy 2016	415-1	Political contributions	P60 Preventing Fraud and Corruption				
★Customer Health and Safety							
GRI 103: Management Approach 2016	103-1	Explanation of the material topic and its boundary					
	103-2	The management approach and its components	P45-47 Initiatives with Tenants and Local Communities				
	103-3	Evaluation of the management approach					
GRI 416: Customer Health and Safety 2016	416-1	Assessment of the health and safety impacts of product and service categories	P45 BCP Measures P46 Response to barrier removal /Tenant Satisfaction Surveys				
	416-2	Incidents of non-compliance concerning the health and safety impacts of products and services	Not applicable				

[Material Items] Material items are indicated by ★

		Disclosure Title	References			
★ Marketing and Labeling						
GRI 103: Management Approach 2016		Explanation of the material topic and its boundary				
	103-2	The management approach and its components	P26-27 Green Building Certification			
	103-3	Evaluation of the management approach				
GRI 417: Marketing and Labeling 2016	417-1	Requirements for product and service information and labeling	P26 Green Building Certification			
	417-2	Incidents of non-compliance concerning product and service information and labeling	_			
	417-3	Incidents of non-compliance concerning marketing communications	_			
Customer Privacy						
GRI 418: Customer Privacy 2016	Substantiated complaints concerning breaches of customer privacy and losses of customer data		_			
★Socioeconomic Compliance						
GRI 103: Management Approach 2016	103-1	Explanation of the material topic and its boundary				
		The management approach and its components	P59-60 Compliance and Corporate Ethics			
		Evaluation of the management approach				
GRI 419: Socioeconomic Compliance 2016	419-1	Non-compliance with laws and regulations in the social and economic area	P60 Preventing Fraud and Corruption			

Major Financial Data

	24th	25th	26th	27th	28th	29th	30th	31st	32nd	33rd	34th
	July 31, 2018	January 31, 2019	July 31, 2019	January 31, 2020	July 31, 2020	January 31, 2021	July 31, 2021	January 31, 2022	July 31, 2022	January 31, 2023	July 31, 2023
P/L-Related (Millions of yen)											
Operating revenues	8,751	9,423	9,561	9,631	9,602	9,820	9,841	9,820	11,197	11,210	11,215
Operating expenses	3,318	3,477	3,589	3,605	3,573	3,646	3,683	3,735	4,212	4,264	4,259
Operating income	5,432	5,945	5,971	6,026	6,028	6,173	6,157	6,085	6,985	6,945	6,955
Ordinary income	4,820	5,293	5,346	5,407	5,434	5,576	5,583	5,514	6,443	6,405	6,424
Net income	4,819	5,292	5,344	5,406	5,433	5,575	5,582	5,513	6,443	6,404	6,423
NOI	6,787	7,367	7,394	7,441	7,391	7,561	7,588	7,498	7,489	7,478	7,419
B/S-Related (Millions of yen)											
Total assets	362,345	394,539	392,256	392,217	392,258	402,887	404,953	411,259	412,892	415,261	414,888
Interest-bearing debt	168,122	182,222	179,222	179,222	179,222	184,422	186,222	192,422	192,422	192,422	192,422
Total net assets	179,366	195,578	195,336	195,459	195,503	200,763	200,818	201,657	202,797	205,155	204,797
Unitholders' capital*1	174,231	190,460	190,460	190,460	190,460	195,718	195,718	195,718	195,718	195,718	195,718
Depreciation and amortization	1,032	1,075	1,058	1,034	1,041	1,056	1,072	1,079	1,088	1,088	1,097
CAPEX	457	237	635	149	732	240	971	203	683	127	717
Cash Flows (Millions of yen)											
Net cash provided by (used in) operating activities	6,050	6,167	7,147	6,240	6,452	6,672	7,120	6,482	9,741	9,194	8,899
Net cash provided by (used in) investing activities	△7,620	△29,578	△445	△10	△595	△12,383	△1,019	△8,079	△666	△67	△606
Net cash provided by (used in) financing activities	2,247	25,467	△8,289	△5,341	△5,404	4,971	△3,805	606	△5,608	△5,805	△5,824
Cash and cash equivalents at the end of the period	9,748	11,806	10,219	11,107	11,559	10,820	13,116	12,125	15,592	18,914	21,381
Indices per unit (Yen)											
Net income per unit	2,753	2,823	2,850	2,883	2,898	2,919	2,913	2,877	3,362	3,342	3,352
Total net assets per unit	102,457	104,310	104,181	104,247	104,270	104,764	104,793	105,231	105,825	107,056	106,869
Dividends per unit*2	2,753	2,822	2,850	2,883	2,898	2,909	2,913	2,927	3,030	3,040	3,352
NAV per unit	124,618	134,550	137,697	145,583	146,390	147,182	147,297	156,688	164,448	165,482	162,209
Financial Indices											
Ordinary income to total assets	1.3	1.4	1.4	1.4	1.4	1.4	1.4	1.4	1.6	1.5	1.5
Net income to total net assets	2.7	2.8	2.7	2.8	2.8	2.8	2.8	2.7	3.2	3.1	3.1
Net assets to total assets	49.5	49.6	49.8	49.8	49.8	49.8	49.6	49.0	49.1	49.4	49.4
LTV (Book value basis)	46.4	46.2	45.7	45.7	45.7	45.8	46.0	46.8	46.6	46.3	46.4
LTV (Appraisal value basis)	41.9	40.4	39.4	38.2	38.0	38.1	38.3	37.7	36.6	36.5	36.9
Unit-Related				·							
Unit price per period-end (Yen)	138,100	144,500	160,300	181,700	137,100	145,800	161,100	141,000	153,000	147,600	144,700
Total units outstanding (Unit)	1,750,640	1,874,960	1,874,960	1,874,960	1,874,960	1,916,330	1,916,330	1,916,330	1,916,330	1,916,330	1,916,330

^{*1 &}quot;Unitholders' capital" does not take into account the changes in Unitholders' capital due to the dividend in excess of earnings related to provisions for temporary difference adjustments.

^{*2} Dividend per unit of 25th, 26th and 29th period includes dividends in excess of earnings.

